Management report to Council

Agenda item 6.6

Council Works 2019–20 Quarter 4 Report

Council

Presenter: Joanne Wandel, Acting General Manager Capital Project and Infrastructure

25 August 2020

Purpose and background

To inform Council of the financial performance of the 2019–20 Council Works Program (CWP).

Key issues

- 2. A formal review of the CWP is undertaken monthly to understand current challenges and subsequent delivery risks. As a result, adjustments to program budget allocations have been made to the overall CWP delivery for 2019–20 as outlined in Attachment 3.
- 3. The value of work completed at the final fourth quarter of 2019–20 (June) was \$138.4 million compared to the budget value of \$205.4 million. The CWP was 67 per cent delivered against the total budget.
- 4. In 2019–20 the CWP has been reviewed by the Capital Works ELT Sub committee on a monthly basis with program adjustments advised to Council and captured through a quarterly Management Report.

Recommendation from management

- 5. That Council:
 - 5.1. Notes the 2019–20 Council Works Program fourth quarter report.
 - 5.2. Approves program adjustments to this year's allocation recommended by management based on the following categories:
 - 5.2.1. Returned Funds:
 - 5.2.1.1. Melbourne CBD Protective Security Works Program returned \$4,078,803.
 - 5.2.1.2. Southbank Promenade Stage 1 returned \$3,225,928.
 - 5.2.1.3. Exhibition Street Bike Lane returned \$2,375,000.
 - 5.2.1.4. Major Streetscape Improvements returned \$1,675,000.
 - 5.2.1.5. Pump Station Upgrade Stubbs Street returned \$1,540,000.
 - 5.2.1.6. Bourke Street Precinct Redevelopment (BSPR) returned \$983,181.
 - 5.2.1.7. Fawkner Park Pasley Street North Entrance Improvement Works returned \$840.600.
 - 5.2.1.8. Climate Adaptation Urban Landscapes Renewal Works returned \$380,000.
 - 5.2.1.9. Elizabeth Street Streetscape Improvements returned \$300,000.
 - 5.2.1.10. Property Services Sustainability New Works returned \$293,372.
 - 5.2.1.11. Community Sporting Pavilion Design Works returned \$270,000.
 - 5.2.1.12. Traffic Signal installations returned \$115,000.
 - 5.2.1.13. City Road Improvement returned \$77,207.
 - 5.2.1.14. Accommodation Modifications returned \$74,836.
 - 5.2.1.15. GIS Platform and System upgrade returned \$60,000.
 - 5.2.1.16. Radio Frequency Identification (RFID) for Furniture and Whitegoods returned \$56,680.
 - 5.2.2. External Contributions:
 - 5.2.2.1. External contributions of \$207,433 for Victoria Emergency Services Memorial in Treasury Gardens were received in 2019–20.
 - 5.2.3. Additional Funds:

6.

Page 2 of 48

- 5.2.3.1. Street Lighting Upgrade an additional \$250,000.
- 5.2.3.2. City Road Master Plan an additional \$227,000.
- 5.2.3.3. Chinatown Precinct Catenary Lanterns an additional \$90,000.
- 5.2.3.4. Lygon Street Median Lighting an additional \$11,775.
- 5.2.4. Notes that with the above mentioned adjustments the capital works budget has been revised from \$205,388,055 to \$169,073,867
- 5.2.5. The difference between the adjusted council works budget of \$169 million and the \$138 million value of work is made up of carry forward of \$23 million and write offs of \$8 million

Attachments:

- 1. Supporting Attachment (Page 3 of 48)
- 2. 2019-20 Council Works Program Fourth Quarter Report (Page 4 of 48)
- 3. Record of Program Adjustment Fourth Quarter Report (Page 21 of 48)
- 4. Council Works Program Listing (Page 31 of 48)
- 5. Schedule Program Variances 2019-20 (Page 35 of 48)
- 6. Recommended Carry Forward of Capital Funds into 2020-21 (Page 41 of 48)

Supporting Attachment

Legal

1. There are no direct legal implications arising from the recommendations of this report. Legal advice has and will continue to be provided as required in respect to the various projects.

Finance

2. The financial implications are detailed through the body of the report and in the attachment and result in a reduction in the annual plan and budget to a revised total of \$169.1 million.

Conflict of interest

3. No member of Council staff, or other person engaged under a contract, involved in advising on or preparing this report has declared a direct or indirect interest in relation to the matter of the report.

Health and Safety

4. In developing this proposal, no Occupational Health and Safety issues or opportunities have been identified as these are addressed on a project by project basis.

Stakeholder consultation

5. The Council Works Program is a component of the draft budget which undergoes statutory community engagement as part of the Annual Plan and Budget cycle. Additionally, specific external stakeholder consultation is undertaken for individual projects and programs.

Environmental sustainability

- 6. The Council Works Program directly supports the strategic objectives of reducing the ecological footprint of the city and the Council by:
 - 6.1 Creating public open space (Boyd Park, Lincoln Square, Southbank Boulevard and Dodds Street).
 - 6.2 Planting trees (Tree Planting and Replacement Program).
 - 6.3 Minimising environmental impact and reducing operating costs (Lady Huntingfield Children's Centre).
 - 6.4 Managing microclimate and increasing biodiversity (Climate Adaptation Urban Landscapes).
 - 6.5 Enabling sustainable transport (Bicycle Improvement Program).

Council Works 2019-20 Quarter 4 Report

1. Overview

Net expenditure at the end of the fourth quarter for 2019-20 financial year was \$138 million compared to the Year to Date budget of \$205 million. The year to date spend is equal to the same time in 2018-19. However it is worth noting total spend is net of write offs relating to assets constructed for third parties; the most significant being Southbank Boulevard \$5.6 million.

	,	Year to Dat	е		-
Council Works Category	Budget	Actual	Variance	Spend YTD	Full Year
Council Works Category	\$	\$	\$	%	Budget
	millions	millions	millions		Duuget
Maintenance					
Capital Grants	0.00	1.49	(1.49)	0.00	0.00
Maintenance	12.88	13.37	(0.50)	1.04	12.88
Total Maintenance	12.88	14.86	(1.98)	1.15	12.88
Capital Works					
New Works	142.50	71.43	71.07	0.50	142.50
Renewal / Refurbishment	50.01	52.09	(2.08)	1.04	50.01
Total Capital Expenditure	192.51	123.52	68.99	0.64	192.51
Total Council Works					
Program	205.39	138.38	67.01	0.67	205.39
Adjusted Council Works Progr	am				169.07

1A - 2019-20 Council Works Financial Performance - Fourth Quarter

2. Key Program Adjustments

After an extensive review of the 2019-20 Portfolio of Council Works the approved budget of \$205 million was revised down to \$169 million through approved program adjustments.

Attachment 3 provides details of program adjustments during the fourth quarter.

This review was undertaken as a result of the large underspend through the first three quarters of the year, the significant spend phased over the final three months of the year and in addition to the onset of the COVID-19 pandemic.

The Capital Works branch was requested to identify genuine savings as part of the review. To this end an assessment of all carry forwards was carried out taking into account the life cycle stage of each project. As a result the number of carry forwards were limited with some projects stopped.

Attachment 6 provides a full list of proposed carry forwards.

3. Program Variances

Attachment 4 provides a full list of project variance figures. Attachment 5, provides project specific explanations for major variances over \$200,000.

4. Milestones over next Quarter

Over the next quarter, the following key milestones are forecasted -

- **QVM Shed Restoration** restoration work begins on the heritage sheds.
- Transforming Southbank Boulevard Works on Stage 3 (Civic space outside the ABC) begin.
- Reimagining Melbourne Town Hall Ground Floor Works continue with increased focus on completing the customer service areas.
- Melbourne Town Hall Roof Works Tender award and works begin on the roof rectification works.

5. Project Highlights from Quarter Four

5.1 Southbank Boulevard

The Transforming Southbank Boulevard project is comprised of 6 stages of works. Stage 1 involved extensive roadway realignment, with 5 stages of open space works to follow.

Stage 2 – Arts Gateway open space

These works completed in April consist of a 1200 m2 open space to the front of the Melbourne Recital Centre and Southbank Theatre between Dodds Street and Sturt Street.

Stage 3 – Civic space outside ABC

This 2200m2 open space area to the front of the ABC commenced 27 July 2020, with an estimated completion in March 2021

Stage 4 - Neighbourhood Parks


Documentation is currently being finalised, with an aim to tender and award late in 2020



Stage 1 roadway and tram works - complete



Stage 2 Arts Gateway - complete



Stage 3 ABC Civic Space - underway

5.2 Lady Huntingfield Redevelopment

Work progressed through the fourth quarter including:

- Completion of internal framing and wall sheeting
- External cladding 85% complete
- Completion of photovoltaic panels
- Tiling underway in wet areas
- Installation of joinery











5.3 Market Street Open Space New Park

We are embarking on the creation of the first urban park in the city centre since City Square was developed in the 1980s. The new park, located off Market Street, will create 1900 square metres of new public open space in the central city









5.4 Melbourne Town Hall

Melbourne Town Hall incorporates the delivery of multiple projects to both conserve and upgrade the Melbourne Town Hall to meet safety compliance and preserve the integrity of the building for its users and the general public for the foreseeable future



5.6 Star Bed Renewal - Horticultural Renewals Program

The project was a part of Horticultural renewals program to maintain high quality landscapes.



5.5 City Rd Master Plan Implementation

- The master plan proposes to transform City Road into a safe and welcoming place for everyone, and was endorsed by Council in June 2016.
- The master plan consists of 6 'actions', which propose upgrades to the roadway and surrounding open spaces
- The master plan has been prepared in partnership with VicRoads (DoT), who support the final master plan and will continue working with the City of Melbourne on its implementation
- An update on progress and implementation will be provided to the public through the project website

Action 1: Transform City Road West into a great central city street

 Coordination with DoT to commence 20/21

Action 2: Reimagine Kings Way under croft as a community space

- 3 projects included. Construction 20/21 – 23/24

Action 3: Upgrade City Road East to be safer and easier to get around

Coordination with DoT to commence 20/21

Action 4: Connect City Road to the Arts Centre and Yarra River

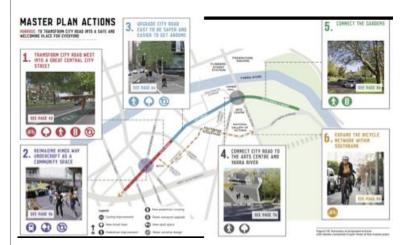
Ongoing advocacy through MAPT project

Action 5: Connect the Gardens

Construction completed 19/20

Action 6: Expand the bicycle network within Southbank

- Construction to be completed 20/21







Action 1 City Road West – before and after artists impressions



Action 2 Kings Way northern under croft– before and after artists impressions

5.6 Melbourne City Baths Refurbishment

A number of upgrades to City Baths were completed at the end of June including:

- Upgrading of Reception foyer area and installation of a new reception desk
- Repairing water leaks and re-tiling the SPA area
- Expansion of SPA plant room and installation of new filters
- Refurbish existing staff kitchen and upgrading external Gym deck
- Installation new lockers for male and female change rooms
- Upgrading existing switchboard and switchboard room
- A number of latent conditions have been experienced including, unidentified cables, SPA water leaks, and concrete erosion.

However early identification, and an acceleration of works while the centre is closed, has ensured the works are on schedule to be largely completed by end of June, with automated entry doors to the reception areas installed by the end of August due to COVID-19 supply chain delays









5.7 City Lab Relocation

This new office fit out is an early works stage of the Melbourne Town Hall – Reimagining the Ground Floor. Enabling the relocation of CityLab allows for works to proceed on the ground floor of the Town Hall.









5.7 Footpath Drainage Works

- William Street P&R
- Abbotsford Street Drainage
- Hardiman Street works



5.8 Sandridge Foot Bridge Deck Waterproofing Works






5.9 Evan Walker Bridge Painting Works







5.10 Webb Bridge Surface Remedial Works



Page 14 of 48

5.11 Stubbs Street Pump Station Relocation Works



5.12 Harbour Esplanade Docklands – New Toilet Installation






5.13 New Quay Promenade Project







Page 15 of 48

5.14 Southbank Blvd, City Rd to Southbank Promenade, Southbank

 New Bike Lane installation – b/w Southbank Promenade and City Road connects to other sections of bike lanes installed as part of the larger Southbank Boulevard project






5.15 Holland Park Oval No 2 - New Turf



5.16. William St – Kerbside Bike Lane & Tram Stop



	Page 16 of 48
Albert St – New Separated Bike Lanes	Head-start bike and pedestrian signal phases Left turn traffic lanes were converted to kerbside protected bike lanes at these 3 intersections
Albert St – Quasi Protected Intersection Trial	
Albert St – Bike Lane Separator	
Lansdowne St – Bike Lane Separator	

Flinders Ln – Bike Hoop Corral

 Bike Hoop Corral – Cost Effective Designs



Kavanagh St - Kerbside Bike Ln

Kerbside Protected Bike Lane



Balston St – Parking & Tree Installation

 New angled parking spaces to partially off-set loss of parking in Kavanagh St And – 6 new trees b/w angled parking spaces



Pasley St - Works

 New zebra pedestrian crossing, kerb outstands and refuge Located adjacent to South Yarra Primary School and Fawkner Park



Clarendon St / Hotham St

 New kerb outstands on both sides of Clarendon St. New refuge islands for pedestrians in centre of road area of both roads Located adjacent to popular Fitzroy Gardens pathway connection



Exhibition St slip lane

 New Zebra Pedestrian Crossing and flood lighting upgrade Located just north of La Trobe St





Rathdowne St - Carlton

 Upgrade of signalized pedestrian crossing – with kerb outstands and mast arms previous complaints of motorists running through the red light



Left Turn and Pedestrian Crossing now operate in separate signal phases



Northbound & southbound cyclists on Rathdowne St can now hit button to activate bike phase – and perform hook turn into Faraday St

Page 19 of 48

Cade Way - Parkville Gardens

 New Zebra Pedestrian Crossing outside Aged Care Facility



Lt Lonsdale St/ Spring St

 New Zebra Pedestrian Crossing and Kerb Extensions





McCracke St - Kensington

 Kerb outstands to improve safety of School Crossing located outside Kensington Primary School



Derby St / Gower St - Kensington

 Kerb outstands to improve safety of Zebra Pedestrian Crossing Located near Holy Rosary Primary School



Queensberry St - North Melb

- 2 x Roundabouts Leveson & Howard
- 16 New road humps to reduce vehicle speeds at Zebra Pedestrian Crossings



Page 20 of 48

Lt Bourke St / Queen St

 New DDA compliant pedestrian crossing lanterns, tactiles across little street



Various CBD Footpaths

- Motorcycles banned from parking on footpaths
- New on-street motorcycle parking installed



Various CBD Footpaths

 New bike and pedestrian head-start signal phases – at 4 intersections Also – Helps to calm traffic flow along this little street





Record of Program Adjustments 2019-20

Attachment 3 Agenda item 6.6 Council 25 August 2020

Month	Project No.	Project Name	Council Approved Budget	Council Funds	External Funds	Parking Levy	Public Open Space Funds	Grants	Revised Budget	Comments
		Quarter Four								
May-20	18B1369N	Melbourne CBD Protective Security Works Program	18,368,692					(4,078,803)	14,289,889	Estimated cost provided by Program Director, MPSE Program, Paul Barnard. Total cost of Program \$28,823,980. Forecast 2020 to be revised down to \$14,289,889. \$6.5m to be added to Budget 2020-21. Revised cost reflects the reduction in actual expenditure for the six sites already delivered. Sites to date have consistently finished lower than the forecast costs. When we added the remaining sites to the Funding Agreement (via variation), the previous expenditure was incorporated to reflect the reduction in the overall total.
May-20	19B3323N	Southbank Promenade Stage 1	3,725,928				(3,225,928)		500,000	The Southbank area has a number of major construction projects underway and/or planned. In order to manage construction-related disruption in the area, the Southbank Promenade project's tender process has been placed on. The re-forecast total spend of \$500k will cover YTD actuals and costs associated with a small package of works to relocate the Dervish sculpture. The budget, time and scope impact is resulting in a return of \$3,225,928 in Public Open Space funds.
May-20	19B1376N	Exhibition Street Bike Lane	2,600,000	(2,375,000)					225,000	CoM decision not to carry forward funds. Unspent funds to be handed back to fund stimulus.
May-20	19B1352N	Major Streetscape Improvements	3,275,000		(500,000)	(675,000)	(500,000)		1,600,000	As recommended by ELT.
May-20	19B1355N	Pump Station Upgrade - Stubbs Street	2,000,000	(1,540,000)					460,000	Service authority relocations to be completed in 2019-20. Actual costs are \$60,000 higher than originally estimated due to additional design fees and contaminated soil classification being raised to Category B following additional testing. Project is then shovel ready to go to tender when funds become available
May-20	18B2005N	Bourke Street Precinct Redevelopment (BSPR)	1,893,029	(983,181)					909,848	COVID-19 -changed focus to EOI and employee costs to 30 June.
May-20	19B3336N	Fawkner Park Pasley Street North Entrance Improvement Works	1,200,000				(840,600)		359,400	The allocated budget has not yet been spent due to refusal by Heritage Victoria of the permit to proceed with construction of the proposed design. Council will be challenging the Heritage Victoria decision and will be attending Heritage Council (HC) hearing (date to be confirmed) and therefore \$300,000 will be needed to carry out a new design should the current proposed location not be supported by the HC and Council is required to redesign the new facility at another location within the park.
May-20	19B3315R	Climate Adaptation Urban Landscapes Renewal Works	900,000	(380,000)					520,000	Impacts that have resulted both from the unique circumstances for each project, as well as COVID-19. The Change in Budget Funds is in response to a request to more accurately re-forecast what this project position will be at the end of the year identifying potential budget savings and understand some of the potential impacts arising from delays or the bringing forward of works.

Page 22 of 48

						•				
Month	Project No.	Project Name	Council Approved Budget	Council Funds	External Funds	Parking Levy	Public Open Space Funds	Grants	Revised Budget	Comments
May-20	19B2601N	Elizabeth Street Streetscape Improvements	2,100,000	(300,000)					1,800,000	The Elizabeth Street Streetscape Improvements Stage 1 project (South end) has experienced delays associated with Council planning approvals and extensive flood modelling investigations required to meet Melbourne Water's (MW) approval. Further delays are expected as part of an unplanned pre-construction conditional approval phase now required by MW. Construction start date has been pushed to late August 2020. In addition to the Stage 1 project delays, the future development of Stages 2 & 3 (Elizabeth Street Strategic Opportunities Plan) has been postponed as part of Councils' COVID-19 response planning. The above factors have both resulted in a re-forecasting of budget, time and scope for current and future years. It has been confirmed that \$300,000 from the 2019-20 budget will be returned to Council.
May-20	19B1425N	Property Services Sustainability New Works	410,800	(293,372)					117,428	COVID-19. Can delay some work to 2020-21.
May-20	19B4440N	Community Sporting Pavilion Design Works	800,000	(270,000)					530,000	Design development requires further community consultation with the Parkville community groups which affects the delivery of the program. The revised program of activities for Western Pavilion to June 30 2020 March 2020 Further community consultation with community groups Geotechnical investigation for all proposed pavilions Revise design to reflect consultation sessions Submit Heritage Victoria application April 2020 Confirm design requirements with key stakeholders Architectural design development Services consultants to commence design mechanical, electrical and hydraulic services May 2020 Detail design for Western Pavilion Design development for mechanical, electrical and hydraulic services Quantity Surveyor to refine Cost Plan June 2020 Detailed design and documentation for architectural and services to be finalised
May-20	19B1326M	Traffic Signal installations	550,000	(115,000)						As outlined in the April 2020 Monthly Report, the North & West Melbourne 40km/h speed limit project will not be delivered in 2019-20 due to DOT approval delays. Alternate contingency projects which improve pedestrian safety have been designed for delivery instead and will be delivered under the Walking Plan and Road Safety Plan budgets. Therefore, the Traffic Signal Installations budget will be under-spent. The April 2020 monthly report forecast that we would only spend approximately \$390,000 of this \$550,000 budget. However, the cost of some other projects was higher than expected and it is now likely that approximately \$435,000 of this budget will be spent. Therefore, only \$105,000 can be returned. NOTE: Final budget amount is still to be finalised and therefore may vary from estimate of \$435,000.
May-20	15B3101N	City Road Improvement	218,632	(77,207)					141,425	Return all unspent budget per Senior executive recommendations from 2019-20 Council Works Review due to COVID-19 response.
May-20	19B1412M	Accomodation Modifications	300,000	(74,836)					225,164	COVID-19 restrictions.
May-20	19B3415N	GIS Platform and System upgrade	200,000	(60,000)					140,000	Per Recommendations from 2019-20 Council Works Review.

Page 23 of 48

					•	aye 23 01 4	•			
Month	Project No.	Project Name	Council Approved Budget	Council Funds	External Funds	Parking Levy	Public Open Space Funds	Grants	Revised Budget	Comments
May-20	18B1430R	Radio Frequency Identification (RFID) for Furniture and Whit	61,680	(56,680)					5,000	COVID-19 restrictions.
May-20	18B3362N	Victoria Emergency Services Memorial in Treasury Gardens	1,304,261		191,592			15,841	1,511,694	Recognise external contributions received from the Country Fire Authority \$191,592 and Department of Environment, Land, Water and Planning \$15,841.
May-20	19B1330M	Street Lighting Upgrade	700,000	250,000					950,000	It is proposed to increase the budget from \$700,000 to \$950,000 due to the upgrade of existing Chinatown Catenary Lighting system for the installation of new Chinatown Lanterns.
May-20	19B3101R	City Road Master Plan	846,090	227,000					1,073,090	Due to COVID-19 funding relocation. Dog Park - 2020-21 financial year for the completion of the Dog Park has been cancelled. It was requested that \$400,000 be carry forward to 2020-21; the carry forward is under review. To complete the current scope of works an additional \$227,000 is required (Total cost \$627,000 - \$400,000 carry forward and an additional \$227,000) Note – External Funds; Concept design and community engagement for Kings Way under croft park & Construction of new pedestrian signal at Boyd Park are to be carry forward into 2020-21.
May-20	19B5205N	Chinatown Precinct Catenary Lanterns	265,000	90,000					355,000	It is proposed to further increase the budget from \$265,000 to \$355,000. Installation of new fabric lanterns for Chinese New Year - \$25,000. The new lanterns were not ready to be installed. Additional prototypes (to gain Stakeholders approval) - \$10,000. Alteration to colour of manufactured new lanterns from Gold to Red - \$25,000. Internal and External consultant fee to provide concepts for gates at existing arches (Chinese Precinct request) - \$20,000. Installation of new tree lights at the intersection of Russell Street and Little Bourke Street. (Chinese Precinct request) - \$10,000.
May-20	19B5207N	Lygon Street Median Lighting	59,814	11,775					71,589	Additional Budget due to increase in scope from submission to issuing of contract drawings. • 28 No to 36 No Wireless DMX controlled RGBW LED Light Fittings • 15No to 23 No Brackets and Fixings
May-20	14G8111N	Transforming Southbank Boulevard and Dodds Street	12,013,638		540,909		(2,106,790)		10,447,757	It is proposed to reduce 14G8111N Transforming Southbank Boulevard and Dodds Street by \$1,565,881 for assets constructed and handed over for the following authorities: Vic Roads \$1,302,366 Yarra Trams \$195,157 CitiPower \$37,902 SEWL \$6,740 Telstra \$23,716 Recognise unbudgeted income \$540,909 relating to the City Road Enhancement Fund (CREF) in accordance with Registered Agreement AL720708V. In accordance with the Agreement the owner of the land must pay the CREF within 60 days of the issue of the statement of compliance per apartment within the relevant stage. This income represents stages six to ten totalling 170 dwellings. This additional income is offset with a reduction in the Public Open Space fund to reflect the total required budget.

Page 24 of 48

Month	Project No.	Project Name	Council Approved Budget	Council Funds	External Funds	Parking Levy	Public Open Space Funds	Grants	Revised Budget	Comments
May-20		Capital Grant - Southbank BLVD Project 14G8111N	0	1,565,881					1,565,881	It is proposed to reduce 14G8111N Transforming Southbank Boulevard and Dodds Street by \$1,565,881 for assets constructed and handed over for the following authorities: Vic Roads \$1,302,366 Yarra Trams \$195,157 CitiPower \$37,902 SEWL \$6,740 Telstra \$23,716
May-20	118B1346R	Victorian Grants Commission - Local Road Funding	370,535	(370,535)					0	It is proposed to transfer funds from project 18B1346R Victorian Grants Commission - Local Road Funding due to income budgeted in 2019-20 against project 19B1341R Victorian Grants Commission - Local Road Funding received in 2018/19 with the full amount being carried forward \$370,535.
May-20	I19R1341R	Victorian Grants Commission - Local Road Funding	731,559	370,535				12,489	1,114,583	It is proposed to transfer to current year project 19B1346R Victorian Grants Commission - Local Road Funding due to income received in 2018/19 against project 18B1346R Victorian Grants Commission - Local Road Funding. The full amount was carried forward \$370,535. Recognise 50% Victorian Grants Commission external funding relating to 2020-21 received in the 2019-20 Financial Year \$383,024. The full amount will be carried forward in 2020-21.
May-20	19B1344R	Footpath Renewal	4,500,000	(675,000)		675,000	_		4,500,000	Offset Parking Levy reduction in project 19B1352N Major Streetscape Improvements. This transfer will ensure total Parking Levy allocation for 2019-20 is \$7.0 million per agreement with State Government.
		Total Quarter Four	59,394,658	(5,055,620)	232,501	0	(6,673,318)	(4,050,473)	43,847,748	

Page 25 of 48

Month	Project No.	Project Name	Council Approved Budget	Council Funds	External Funds	Parking Levy	Public Open Space Funds	Grants	Revised Budget	Comments
		Quarter Three								
Jan-20	14G1301N	Queen Victoria Precinct Renewal Program	15,000,000	(5,000,000)					10,000,000	Surplus funds of \$5.0 million due to recommendation of the Committee of Trustees last year to defer the shed restoration works. It is anticipated these works will commence in May 2020.
Jan-20	18B3410N	Melbourne Innovation District (MID) Urban Realm Year 2	600,000	(400,000)					200,000	Surplus funds of \$400,000 for the procurement of infrastructure for Test Sites and new wayfinding initiatives in City North. The program of work is not yet mature enough to proceed with the procurement of infrastructure for Test Sites as more background analysis and technical feasibility needs to be done to establish what is required. In addition development of smaller pilot project for wayfinding which involves digital and physical components rather than a full physical signage overhaul in City North. This work is being done currently with the aim of deploying pilot projects in Quarter Four.
Feb-20	19B3413R	Melbourne City DNA Fitout and Service Delivery	900,000	(150,000)					750,000	Approval has been given by ELT on 4 December 2019 to reduce the capital funding by \$150,000 as this relates to operational expenditure.
Mar-20	19B3101R	City Road Master Plan	500,000					346,090	846,090	First of three tranches received from Department of Environment, Land, Water and Planning. Total amount is \$494,414. \$346,090 (70%) received in 2019/20 with the balance of \$148,324 (30%) to be received by December 2020. Design and construction of new pedestrian crossing at Boyd Park and Kings Way – Total Funding \$251,207. Internal design and project management fees in addition to external consultant fees for design of the Kings Way Undercroft park – Total Funding \$243,207.
Mar-20	19B4118M	Public Art Melbourne - LAB and Maintenance	150,000	(120,000)	120,000				150,000	Recognise funds received from Melbourne International Flower and Garden Show to fund the Carlton Gardens Fig Tree.
Feb-20	19B1431R	Melbourne Town Hall Priority Projects	1,520,000	2,700,000					4,220,000	It is proposed to increase the budget from \$1.52 million to \$4.22 million. Additional \$2.0 million to commence the Melbourne Town Hall Roof, Façade and Stormwater works. The CEO has endorsed to bring the tender forward to this financial year. The project scope has been finalised by the Heritage Architect and the project has received permit exemption from Heritage Victoria. Additional \$700,000 based on estimates from the Property Branch for emergency works to the end of the financial year.
Mar-20	19B4423N	Community Sports Pavilion Upgrade (Fawkner Park North)	750,000	80,000					830,000	It is proposed to increase the budget from \$750,000 to \$830,000 due to insufficient funds. The scope has not changed with the additional expenditure has been agreed with the client Recreation and Waterways.
Feb-20	19B5111N	Melbourne Fashion Week Benches	0	8,000					8,000	Additional funding to purchase runway benches from Mercedes Benz Fashion Week (MBFW) in Sydney. The benches have become available due to MBFW's warehouse closing next month and they have nowhere to store them. The purchase price through MBFW is \$133 each compared to custom made benches at \$800 each. The benches could be used eight to ten times during Melbourne Fashion Week in addition other Premier Events will also be able to use them. When not in use the benches would be stored in our warehouse.
		Total Quarter Three	19,420,000	(2,882,000)	120,000	0	0	346,090	17,004,090	

Page 26 of 48

Month	Project No.	Project Name	Council Approved Budget	Council Funds	External Funds	Parking Levy	Public Open Space Funds	Grants	Revised Budget	Comments

Page 27 of 48

Month	Project No.	Project Name	Council Approved Budget	Council Funds	External Funds	Parking Levy	Public Open Space Funds	Grants	Revised Budget	Comments
		Quarter Two								
Oct-19	18B1369N	Melbourne CBD Protective Security Works Program	27,368,692	0	0	0	0	(9,000,000)	18,368,692	The Department of Justice will delay payment of \$9 million until 2020-21. Forum did not approve funding via CoM funds \$9 million. It was noted there is contingency from three sites \$4.50 million and from purchasing equipment \$2 million. If additional funds are required a change request will be submitted to the Forum.
Nov-19	14G8111N	Transforming Southbank Boulevard and Dodds Street	18,726,502	0	0	0	(6,712,864)	0	12,013,638	The surplus funds allocated in the current financial year are due to previous delays experienced on stage 1 which resulted in a carry forward from 2018-19 of \$6.71 million. Part of this carry forward was due to external funding received in advance from the Australia 108 development \$2.19 million and Hume Property Partners \$242,436. The budget forecast has been updated based on a revised programme of works and projected percentage of works to be completed in the 2019-20 financial year. Funds required for consultancy services and fees, and to complete construction works in the 2019-20 financial year are anticipated to be \$12 million. Funds being returned in the current financial year are required to be reallocated to Project code 14G8111N in the 2020-21 financial year for the Transforming Southbank Boulevard project.
Oct-19	19B5205N	Chinatown Precinct Catenary Lanterns	115,000	150,000	0	0	0	0	265,000	Commitments have been made to Chinatown Precinct to improve the presentation of Chinatown during the New Year Celebrations. Timing of this work allows for scoping and prototyping so that subsequent delivery can occur in Quarter One and Two 2020-21.
Oct-19	19B2301N	Flinders Street Pedestrian Operated Signals	0	135,000	0	0	0	0	135,000	Metro Tunnel Project as part of mitigation to footpath closures at Federation Square will install a temporary Pedestrian Operated Signal (POS) connecting Federation Square Atrium across Flinders Street to Hosier Lane. This new project will provide a capital contribution to the installation of the POS to make this a permanent legacy and provide kerb outstands to improve the experience for pedestrians. This includes some drainage works. The project will be completed in late 2018 early 2019 as part of changes required for the Metro Tunnel Project works at Federation Square. If funds were not made available CoM could make the modifications. This would likely increase the overall costs as well as increase the impact of completing works in this area twice.
Jan-20	19B4120N	River Studios Unit 4 Fit Out	0	105,000	0	0	0	0	105,000	Additional \$105,000 requested for fit out. Council will lease the premises from September 2019 with a sub-lease process following. Delaying the fit out will result in a loss of income.
Oct-19	19B5207N	Lygon Street Median Lighting	0	59,814	0	0	0	0	59,814	Additional funding to purchase and install light fittings and brackets for the tree lighting project in Lygon Street, Carlton.
Oct-19	19B5110N	Events Marketing Fence Scrim	0	4,780	0	0	0	0	4,780	Additional funding to purchase 120 metres of black fence scrim due to changes in the Melbourne Music Week 2019 site plan at Alexandra Gardens. This fence scrim will be plain and un-branded and therefore can be used across all Premier Events and other CoM events. The life span is approximately three years. The fence scrim is required for Melbourne Music Week 2019 which commences 18 November 2019.
Oct-19	18B2004N	Melbourne Town Hall Restoration and Refurbishment (MTHRR)	4,202,300	55,320	0	0	0	0	4,257,620	Transfer \$55,320 carry forward funds from project 16B3401N Reimagining Ground Floor Administration Building to streamline cost control and reporting.
Oct-19	16B3401N	Reimagining Ground Floor Administration Building	55,320	(55,320)	0	0	0	0	0	Transfer \$55,320 carry forward funds to project 18B2004N Melbourne Town Hall Restoration and Refurbishment (MTHRR) to streamline cost control and reporting.

Page 28 of 48

Мог	nth	Project No.	Project Name	Council Approved Budget	Council Funds	External Funds	Parking Levy	Public Open Space Funds	Grants	Revised Budget	Comments
			Total Quarter Two	50,467,814	454,594	0	0	(6,712,864)	(9,000,000)	35,209,544	

Page 29 of 48

Month	Project No.	Project Name	Council Approved Budget	Council Funds	External Funds	Parking Levy	Public Open Space Funds	Grants	Revised Budget	Comments
		Quarter One								
Jul-19	19B3343N	Construct Emergency Services Victoria	2,000,000	0	(2,000,000)	0	0	0	0	This project is a duplication of 18B3362N Victoria Emergency Services
Sep-19		Memorial Southbank Promenade Stage 1	5,100,000	0	0	0	(1,374,072)	0	<u> </u>	Memorial in Treasury Gardens. It is proposed to increase the approved life to date budget from \$5.71 million to \$9.33 million and re-distribute the 2019-20 budget across 2 years i.e. 2019-20 and 2020-21 to reflect the construction program. The changes are due to 3 factors: original approved budget reflected a single year of works rather than the overall project scope, forecast start of works has been extended, a reduction in the forecast total stage 1 cost. The original approved budget reflected a single year of works rather than the overall Stage 1 project scope The project is composed of a sequence of design and works spaning 3 financial years. Start of works has been extended
Aug-19	16B4504N	Lady Huntingfield Family and Children's Service Centre	9,270,000	(1,190,000)	0	0	0	720,000	8,800,000	It is proposed to decrease the budget from \$9.27 million to \$8.80 million due to construction delays at the Lady Huntingfield site; as reported in the July monthly report (DM#12707546) and as reported to the Department of Education (DM#12766832). Increase of \$720,000 external funding: The external funding from the Department of Education has increased from \$800,000 to \$1.52 million. Due to construction delays, the proposed funds were not granted in 2018-19 as the ground floor slab had not commenced. Therefore, funding of \$800,000 is now scheduled to be received in September 2019 upon the milestone completion of the ground floor slab and a further \$720,000 is scheduled to be received in January 2020 for the milestone completion of the roof framing. Decrease \$1.19 million Council funding: The CoM funding has decreased from \$8.47 million to \$7.28 million due to the forecasted delays. Direct CoM procurement funds for FF&E (fitout), ICT, signage, wayfinding, relocation costs, rectification works on Plane Tree Way, consultants and construction contingencies has been forecasted to be expended in 2020-21.
Aug-19	18B1368N	Installation of Security Bollards – Melbourne East Police St	0	0	0	0	0	146,643	146,643	Additional funding due to change of scope requiring water main relocation works to facilitate installation of security bollards as required by City West Water. Total cost of project is \$445,000. In 2018-19 \$300,000 worth of works was completed. The balance of the works will be completed in July and August 2019. The additional works are funded by Victoria Police.

Page 30 of 48

						U				
Month	Project No.	Project Name	Council Approved Budget	Council Funds	External Funds	Parking Levy	Public Open Space Funds	Grants	Revised Budget	Comments
Aug-19	19B1340R	Roads to Recovery program	323,947	0	0	0	0	144,751	468,698	Initial budget was based on last year's Roads to Recovery allocation. This increase reflects the actual 2019-20 allocation.
Sep-19	19B1341R	Victorian Grants Commission - Local Road Funding	673,454	0	0	0	0	58,105	731,559	The Victorian Grants Commission allocated more funds than originally anticipated when the budget was developed.
Sep-19	19B3327M	Green Our City Strategic Action Plan implementation	1,921,988	1,335,275	(1,250,000)	0	0	0	2,007,263	The Budget 2019-20 proposal incorrectly stated \$1.25 million in external funds. This income was received in 2016-17 from DELWP. During 2018-19 an unbudgeted amount of \$85,275 was received from Melbourne Water. Both funds were recognised as Income at the time of receiping, are unspent and were unable to be carried forward due to relating to Maintenance expenditure. Both unspent external funds are represented as an increase in Council Funds.
Jul-19	19B0201N	Source to Pay Project Phase 2	0	251,200	0	0	0	0		Additional funds required for the rollout of Phase 2 of the Contract Management System. Phase 2 includes project scoping and implementation of contract management processes in Open Windows \$113,400. In addition training \$48.9k and website collateral will be created to support users of the system \$88,900.
Sep-19	19B5103R	River Lights Upgrade – Alexandra Gardens / Birrarung Marr	100,000	60,000	0	0	0	0	160,000	New lighting infrastructure will use energy efficient LED lighting which will provide cost savings and environmental benefits. New lighting will also reduce the risk of failure/faults and increase lighting in the precinct during major events.
Aug-19	18B4118R	Creative Spaces Website Redevelopment	95,000	100,000	0	0	0	5,000	200,000	A proposal was put forward for the 2019-20 budget; however the capital works panel advised that this should be absorbed into IT Renewal. The project was then discussed at panel as part of IT New; the project was not endorsed at the time. This project is 50/50 funded City of Melbourne and Creative Victoria. During 2018-19 \$30,000 was spent on the investment, this was funded 50/50. In June 2019 we received \$95,000 from Creative Victoria; the full amount was carried forward. In order to complete the project we are seeking an additional \$100,000 City of Melbourne funding and the balance of \$5,000 from Creative Victoria. The City of Melbourne funding has been funded via a surplus in 19B0303R Technology Modernisation - Renewal. As part of the funding agreement with Creative Victoria, we are required to complete the development this financial year; therefore this project cannot be delayed.
Aug-19	19B0303R	Technology Modernisation - Renewal	5,600,000	(100,000)	0	0	0	0	5,500,000	Transfer of \$100,000 surplus funds to finalise project 18B4118R Creative Spaces Website design and build.
		Total Quarter One	25,084,389	456,475	(3,250,000)	0	(1,374,072)	1,074,499	21,991,291	
		Total Quarter Offe	25,004,389	430,475	(3,250,000)	U	(1,3/4,0/2)	1,074,499	21,331,291	
		Total Adjustments	154,366,861	(7,026,551)	(2,897,499)	0	(14,760,254)	(11,629,884)	118,052,673	



Page 31 of 48 2019-20 Council Works Program Fourth Quarter Project Listing

Attachment 4 Agenda item 6.6 Council 25 August 2020

Maintenance Robert Rober			Annual	YTD	YTD	Variance	
1881369M Street Lighting Renewal (LED rollout - New Upgrade)	Project No.		Budget	Budget	Actual	Fav/(Unfav)	
1881369M Street Lighting Renewal (LED rollout - New Upgrade)							
1885103M	405400014			•	100 100	(400,400)	
1885103M		, , ,			· ·		
1981309M IT Maintenance 1,000,000 1,000,000 1,346,050 346,050 1981308M 1,000							
1981 305M Bridge Maintenance (OMR Charges) 1,130,000 1,330,000 1,035,620 94,380 1981 309M Wharf and Marina Maintenance (OMR Charges) 1,130,000 1,135,000 1,035,620 94,380 1981 329M Bicycle lane maintenance 165,000 165,000 165,000 0 1981 323M Bicycle lane maintenance 165,000 165,000 0 1981 327M Pump Station Maintenance 55,000 55,000 20,000 20,000 1981 327M Pump Station Maintenance 55,000 25,000 25,000 (1) 1981 329M Brite Hydraft Maintenance 25,000 25,000 25,000 (1) 1981 329M Street Lighting Upgrade 700,000 700,000 30,000 30,000 0 1981 332M Drains Maintenance 45,000 45,000 45,000 45,000 0 1981 336M Street Lighting Upgrade 700,000 37,000 36,208 792 1981 358M Street Security Access and Control Maintenance 140,000 140,000 140,000 0 1981 371M Street Trading Infrastructure Maintenance 215,000 25,000 33,315 318,685 1981 371M Street Trading Infrastructure Maintenance 215,000 215,000 83,315 318,685 1981 3412M Accomodation Modifications 300,000 300		-					
Street Lighting Maintenance (OMR Charges)							#
1981 309M Wharf and Marina Maintenance		•	•				
1981323M Servet Iane maintenance 165,000 165,0		\$ \$ '					
1981326M			•		· ·		
19813227M Purps Station Maintenance 55,000 55,000 25,000 (1) 1981328M Fire Hydrant Maintenance 25,000 25,000 25,000 (1) 1981330M Street Lighting Upgrade 700,000 700,000 967,517 (267,517) 1981330M Street Lighting Upgrade 45,000 45,000 45,000 0 1981330M Street Lighting Upgrade 45,000 45,000 45,000 40,000 0 1981336M Pedestrian Monitoring - renewal and maintenance of sensors 37,000 37,000 36,208 792 198136M Safe City Camera Maintenance 140,000 140,000 140,000 0 1981371M Street Trading Infrastructure Maintenance 123,000 123,000 83,315 37,828 1981371M Street Trading Infrastructure Maintenance 215,000 215,000 83,315 31,685 1981412M Accomposation Modifications 300,000 300,000 275,803 24,197 1981444M Property Services Annual Minor Works Program 900,000 900,000 185,501 (255,001) 48,1444 1981432M Capital Grant - Southbank BLVD Project 14G811NN 0 0 1,565,881 (1,565,881) 1982301M Metro Tunnel Project Design 75,000 75,000 75,000 20,000 22,332 97,188 1982502M Maintenance Pedestrian Signage 50,000 50,000 50,000 0,000 1982505M Advance Architectural Design 75,000 75,000 75,000 0,000 1982505M Advance Architectural Design 75,000 75,000 75,000 0,000 1982505M Advance Design 75,000 75,000 75,000 0,000 1982505M Advance Design 75,000 75,000 75,000 0,000 1982505M Advance Design 75,000 75,000 75,000 0,000 1982505M Melborume Contemporary Pavilion 300,000 300,000 327,586 (27,586) 1983351M 198444 198445 1984		•			·		+
Piet 1928M Binner Pole Maintenance 25,000 25,000 30,000 30,000 0 1981339M Banner Pole Maintenance 30,000 30,000 30,000 0 1981330M Street Lighting Upgrade 700,000 45,000 45,000 45,000 0 1981332M Drains Maintenance 45,000 45,000 45,000 0 1981338M Podestrian Monttoring - renewal and maintenance of sensors 37,000 37,000 36,208 792 1981369M Safe City Camera Maintenance 140,000 140,000 140,000 0 1981370M Corporate Security Access and Control Maintenance 123,000 123,000 83,15 131,885 1981412M Accomodation Modifications 300,000 300,000 275,803 24,197 1981412M Accomodation Modifications 300,000 300,000 275,803 24,197 1981424M Surveying Services for titles to Council's properties and ro 200,000 200,000 188,526 11,474 1981432M Capital Grant - Southbank BLVD Project 14G8111N 0 0 1,565,881 1,565,		-	•		,		•
1981329M		•	•		· ·		
19B1330M Street Lighting Upgrade 700,000 700,000 967,517 (267,517) 19B1332M Drains Maintenance 45,000 45,000 0 0 0 0 0 0 0 0 0		•	•				
19B1332M Parisin Maintenance 45,000 45,000 45,000 0 0 19B1366M Pedestrian Monitoring - renewal and maintenance of sensors 37,000 37,000 36,208 792 19B1366M Safe City Camera Maintenance 140,000 140,000 140,000 0 19B1370M Corporate Security Access and Control Maintenance 215,000 123,000 85,173 37,828 19B1371M Street Trading Infrastructure Maintenance 215,000 215,000 83,315 313,685 19B1412M Accomodation Modifications 300,000 300,000 275,803 24,197 * 19B14144M Property Services Annual Minor Works Program 900,000 900,000 175,803 24,197 * 19B1442M Surveying Services for titles to Council's properties and ro 200,000 200,000 188,526 11,474 19B1432M Metro Tunnel Project 404,001 404,000 40,000 4			•				+ 11
1981366M			•				" #F
1981399M Safe City Camera Maintenance 140,000 140,000 140,000 0 1981370M Corporate Security Access and Control Maintenance 123,000 123,000 83,315 31,685 1981412M Accomodation Modifications 300,000 300,000 275,803 24,197 1981412M Accomodation Modifications 300,000 300,000 275,803 24,197 1981414M Property Services Annual Minor Works Program 900,000 900,000 1,155,001 (255,001) 47,4981432M Surveying Services for titles to Council's properties and ro 200,000 200,000 188,526 11,474 1981432M Capital Grant - Southbank BLVD Project 14G8111N 0 0 1,565,881 (1,565,881) 1892301M Metro Tunnel Project 14G8111N 0 0 0 1,565,881 (1,565,881) 1892301M Metro Tunnel Project 1982501M Advance Architectural Design 75,000 75,000 75,000 75,000 0 1982502M Maintenance of Pedestrian Signage 50,000 50,000 50,000 0 1982504M Advance Industrial Design 75,000 75,000 75,000 0 1982505M Advance Landscape Architecture Design 75,000 75,000 75,000 0 1982505M Advance Capital Metro Tunnel Project 146814			•				
1981370M Corporate Security Access and Control Maintenance 123,000 123,000 83,173 37,828 1981371M Street Trading Infrastructure Maintenance 215,000 215,000 83,315 131,685 131,885		Č	•				
19B1371M Street Trading Infrastructure Maintenance 215,000 215,000 83,315 131,685 19B1412M Accomodation Modifications 300,000 300,000 275,803 24,197 19B1426M Property Services Annual Minor Works Program 900,000 900,000 1,555,001 255,001 19B1426M Surveying Services for titles to Council's properties and ro 200,000 200,000 188,526 11,474 19B1432M Capital Grant - Southbank BLVD Project 14G8111N 0 0 1,565,881 11,565,881 19B2501M Metro Tunnel Project 300,000 300,000 202,832 97,168 19B2502M Advance Architectural Design 75,000 75,000 75,000 75,000 75,000 75,000 75,000 76,000 76,000 75,000 0 0 1982504M Advance Industrial Design 75,000 75,000 75,000 0 0 0 1982505M Advance Landscape Architecture Design 75,000 75,000 75,000 0 0 0 1982505M Advance Urban Design		•	•		· ·		
19B1412M Accomodation Modifications 300,000 300,000 275,803 24,197 19B14144M Property Services Annual Minor Works Program 900,000 300,000 1,155,001 (255,001) 1,19B1432M Capital Grant - Southbank BLVD Project 14G8111N 0 0 0 1,565,881 (1,565,881) 19B2301M Metro Tunnel Project 300,000 300,000 202,832 97,168 19B2301M Metro Tunnel Project 300,000 75,000		•					
19B1414M Property Services Annual Minor Works Program 900,000 900,000 1,155,001 (255,001) 4 19B14326M Surveying Services for titles to Council's properties and ro 200,000 200,000 188,526 11,474 19B1432M Capital Grant - Southbank BLVD Project 14G8111N 0 0 1,565,881 (1,565,881) (2,6760) (0) (0) (1,565,881) (2,6700) (0) (0) (1,565,881) (2,672,566) (0,000) (0) (0) (1,555,801) (0,000) (0) (0,00		<u> </u>	•		· ·		
19B1426M Surveying Services for titles to Council's properties and ro 200,000 200,000 188,526 11,474 19B1432M Capital Grant - Southbank BLVD Project 14G8111N 0 0 0 1,565,881 (1,565,881) * 19B2301M Metro Tunnel Project 300,000 300,000 202,832 97,188 19B2501M Advance Architectural Design 75,000 75,000 75,000 75,000 (0) 19B2502M Maintenance of Pedestrian Signage 50,000 50,000 50,000 00 19B2504M Advance Landscape Architecture Design 75,000 75,000 75,000 75,000 0 19B2505M Advance Streetscape Design 75,000 50,000 50,000 0 19B2505M Advance Streetscape Design 50,000 50,000 50,000 0 19B2507M Advance Urban Design 75,000 75,000 75,000 0 19B2507M Advance Parks Design 75,000 75,000 75,000 0 19B2507M Advance Parks Design 75,000 75,000 75,000 75,000 0 19B2602M Melbourne Contemporary Pavilion 300,000 300,000 327,586 (27,586) 19B2603M Better Bids - Development of Capital Works Program 50,000 50,000 51,105 (11,105) 19B3327M Green Our City Strategic Action Plan implementation 1,921,988 1,921,988 1,966,176 (44,188) * 19B3351M Urban Forest Health (Pest and disease management) 282,000 282,000 306,672 (24,672) 19B34111M ArtPlay Theatre Equipment and Furniture Maintenance 63,309 63,309 68,046 (4,737) 19B4111M ArtPlay Theatre Equipment and Furniture Maintenance 20,000 20,000 20,007 (77) 19B4112M Signal Theatre Equipment and Furniture Maintenance 150,000 20,000 20,000 20,7633 (7,633) 19B4118M Arts House Annual Maintenance of Theatrical Equipment 40,000 40,000 30,211 9,789 19B4118M Arts House Annual Maintenance of Theatrical Equipment 40,000 40,000 30,211 9,789 19B4118M Arts House Annual Maintenance of Theatrical Equipment 40,000 40,000 30,000 183,431 116,569 19B4119M Arts House Annual Maintenance of Theatrical Equipment 40,000 40,000 40,000 40,000 40,000 40,000 40			•				
19B1432M Capital Grant - Southbank BLVD Project 14G8111N 0 0 1,565,881 (1,565,881)* 19B2301M Metro Tunnel Project 300,000 300,000 202,832 97,688 19B2502M Advance Architectural Design 75,000 75,000 75,000 0 19B2503M Advance Industrial Design 75,000 75,000 75,000 0 19B2504M Advance Landscape Architecture Design 75,000 75,000 75,000 0 19B2505M Advance Landscape Architecture Design 75,000 75,000 50,000 0 19B2506M Advance Landscape Architecture Design 50,000 50,000 50,000 0 19B2507M Advance Parks Design 50,000 50,000 50,000 0 19B2603M Better Bids - Development of Capital Works Program 50,000 50,000 51,105 (1,105) 19B3327M Green Our City Strategic Action Plan implementation 1,921,988 1,921,988 1,966,176 (44,188)* 19B3352M Connecting people with nature 70,000 <td< td=""><td></td><td>• •</td><td>•</td><td></td><td></td><td></td><td>#</td></td<>		• •	•				#
19B2301M Metro Tunnel Project 300,000 300,000 202,832 97,168 19B2501M Advance Architectural Design 75,000 75,000 75,000 (0) 19B2503M Maintenance of Pedestrian Signage 50,000 50,000 50,000 (0) 19B2503M Advance Industrial Design 75,000 75,000 75,000 0 19B2505M Advance Landscape Architecture Design 50,000 50,000 50,000 0 19B2505M Advance Landscape Architecture Design 50,000 50,000 50,000 0 19B2507M Advance Drban Design 50,000 50,000 50,000 0 19B2608M Advance Parks Design 75,000 75,000 75,000 0 19B2602M Melbourne Contemporary Pavilion 300,000 300,000 327,586 (27,586) 19B3327M Green Our City Strategic Action Plan implementation 1,921,988 1,921,988 1,966,176 (44,188)* 19B3325TM Urban Forest Health (Pest and disease management) 282,000 306,672 <t< td=""><td></td><td></td><td>•</td><td></td><td></td><td></td><td>4 11</td></t<>			•				4 11
1982501M Advance Architectural Design 75,000 75,000 75,000 (0) 1982502M Maintenance of Pedestrian Signage 50,000 50,000 50,000 50,000 (0) 1982503M Advance Industrial Design 75,000 75,000 75,000 75,000 0 1982504M Advance Landscape Architecture Design 75,000 75,000 75,000 0 1982505M Advance Streetscape Design 50,000 50,000 50,000 50,000 0 1982506M Advance Urban Design 50,000 50,000 50,000 0 1982506M Advance Parks Design 75,000 75,000 75,000 0 1982507M Advance Parks Design 75,000 75,000 75,000 0 1982602M Melbourne Contemporary Pavilion 300,000 300,000 327,586 (27,586) 1982603M Better Bids - Development of Capital Works Program 50,000 50,000 51,105 (1,105) 1983327M Green Our City Strategic Action Plan implementation 1,921,988 1,921,988 1,966,176 (44,188) * 1983351M Urban Forest Health (Pest and disease management) 282,000 282,000 306,672 (24,672) 1983352M Connecting people with nature 70,000 70,000 69,035 965 1984111M ArtPlay Theatre Equipment and Furniture Maintenance 63,309 63,309 68,046 (4,737) 1984111M ArtPlay Theatre Equipment and Furniture Maintenance 20,000 20,000 19,876 124 1984113M Meat Market – Maintenance of Theatrical Equipment 20,000 20,000 19,572 428 1984113M Meat Market – Maintenance of Theatrical Equipment 40,000 40,000 30,211 9,789 1984114M Capital Maintenance of The Art and Heritage Collection 200,000 200,000 207,633 (7,633) 1984119M Capital Maintenance of The Art and Heritage Collection 200,000 200,000 207,633 (7,633) 1984119M Capital Maintenance of The Art and Heritage Collection 200,000		•					*#
19B2502M Maintenance of Pedestrian Signage 50,000 50,000 50,000 (0) 19B2503M Advance Industrial Design 75,000 75,000 75,000 0 19B2504M Advance Landscape Architecture Design 75,000 75,000 75,000 0 19B2505M Advance Streetscape Design 50,000 50,000 50,000 50,000 0 19B2506M Advance Urban Design 50,000 50,000 50,000 50,000 0 19B2507M Advance Parks Design 75,000 75,000 75,000 75,000 0 19B2507M Advance Parks Design 75,000 75,000 75,000 0 19B2508M Melbourne Contemporary Pavilion 300,000 300,000 307,586 (27,586) 19B2603M Better Bids - Development of Capital Works Program 50,000 50,000 51,105 (1,105) 19B3327M Green Our City Strategic Action Plan implementation 1,921,988 1,921,988 1,966,176 (44,188) * (44		•	•		· ·		
19B2503M Advance Industrial Design 75,000 75,000 75,000 0 19B2504M Advance Landscape Architecture Design 75,000 75,000 75,000 0 0 19B2505M Advance Streetscape Design 50,000 50,000 50,000 0 0 19B2507M Advance Urban Design 50,000 50,000 50,000 0 0 19B2507M Advance Parks Design 75,000 75,000 75,000 0 0 19B2507M Advance Parks Design 75,000 75,000 75,000 0 0 19B2507M Advance Parks Design 75,000 75,000 75,000 0 0 0 19B2507M Advance Parks Design 75,000 75,000 75,000 0 0 19B2502M Melbourne Contemporary Pavilion 300,000 300,000 307,586 (27,586) 19B2603M Better Bids - Development of Capital Works Program 50,000 50,000 51,105 (1,105) 19B3327M Green Our City Strategic Action Plan implementation 1,921,988 1,921,988 1,966,176 (44,188) * 19B3351M Urban Forest Health (Pest and disease management) 282,000 282,000 306,672 (24,672) 19B3352M Connecting people with nature 70,000 70,000 69,035 965 19B4110M Creative Spaces Maintenance 63,309 63,309 63,309 68,046 (4,737) 19B4111M ArtPlay Theatre Equipment and Furniture Maintenance 20,000 20,000 20,007 (77) 19B4112M Signal Theatre Equipment and Furniture Maintenance 20,000 20,000 19,876 124 19B4113M Meat Market – Maintenance of Technical equipment 20,000 20,000 19,572 428 19B4113M Arts House Annual Maintenance of Technical equipment 20,000 20,000 254,169 (104,169) * 19B4113M Capital Maintenance of the Art and Heritage Collection 200,000 200,000 207,633 (7,633) 19B4426M Library and Community Hubs Renewal and Maintenance 300,000 300,000 300,000 343,431 116,569 19B5102M Melbourne Fashion Week Asset Maintenance 2,135,000 2,135,000 1,993,302 135,698 19B5104M Christmas Festival Decorations Program - Maintenance 200,000 200,000 200,000 199,999 1 19B5203M Wayfinding signage program - Maintenance 200,000 60,00		<u> </u>	•				
19B2504M Advance Landscape Architecture Design 75,000 75,000 75,000 0 19B2505M Advance Streetscape Design 50,000 50,000 50,000 50,000 0 19B2506M Advance Urban Design 50,000 50,000 50,000 0 0 19B2507M Advance Parks Design 75,000 75,000 75,000 0 19B2507M Advance Parks Design 75,000 75,000 75,000 0 19B2507M Melbourne Contemporary Pavilion 300,000 300,000 300,000 327,586 (27,586) 19B2603M Better Bids - Development of Capital Works Program 50,000 50,000 51,105 (1,105) 19B3327M Green Our City Strategic Action Plan implementation 1,921,988 1,921,988 1,966,176 (44,188 19B3351M Urban Forest Health (Pest and disease management) 282,000 282,000 306,672 (24,672 1983352M Connecting people with nature 70,000 70,000 69,035 965 19B4110M Creative Spaces Maintenance 63,309 63,309 63,309 68,046 (4,737 19B4111M ArtPlay Theatre Equipment and Furniture Maintenance 20,000 20,000 20,007 (77 19B4112M Signal Theatre Equipment and Furniture Maintenance 20,000 20,000 19,876 124		5 5	•				
19B2505M Advance Streetscape Design 50,000 50,000 50,000 50,000 0 19B2506M Advance Urban Design 50,000 50,000 50,000 50,000 0 19B2507M Advance Parks Design 75,000 75,000 75,000 75,000 327,586 (27,586) 19B2602M Melbourne Contemporary Pavilion 300,000 300,000 327,586 (27,586) 19B2603M Better Bids - Development of Capital Works Program 50,000 50,000 51,105 (1,105) 19B3327M Green Our City Strategic Action Plan implementation 1,921,988 1,921,988 1,966,176 (44,188) * 19B3351M Urban Forest Health (Pest and disease management) 282,000 282,000 306,672 (24,672) 19B3352M Connecting people with nature 70,000 70,000 69,035 965 19B4110M Creative Spaces Maintenance 63,309 63,309 68,046 (4,737) 19B4111M ArtPlay Theatre Equipment and Furniture Maintenance 20,000 20,000 20,077 (77) 19B4112M Signal Theatre Equipment and Furniture Maintenance 20,000 20,000 19,876 124 19B4113M Meat Market - Maintenance of Technical equipment 20,000 20,000 30,211 9,789 19B4118M Public Art Melbourne - LAB and Maintenance 150,000 150,000 207,633 (7,633) 19B4426M Library and Community Hubs Renewal and Maintenance 300,000 300,000 183,431 116,569 19B4104M Capital Maintenance of Technical equipment Renewal and Maintenance 300,000 300,000 44,641 359 19B5102M Melbourne Fashion Week Asset Maintenance 21,135,000 21,135,000 199,999 1 19B5108M Moomba Festival Decorations Program - Maintenance 200,000 200,000 200,000 199,999 1 19B5203M Wayfinding signage program - Maintenance 60,000 60,000 67,793 (7,793) 19B5108M Wayfinding signage program - Maintenance 200,000 200,000 200,000 199,999 1 1 19B5203M Wayfinding signage program - Maintenance 200,000 200,000 200,000 199,999 1 1 19B5203M Wayfinding signage program - Maintenance 200,000 200,000 200,000 200,000 200,000 200,000 200,000 200,000 200,		•	•				
19B2506M Advance Urban Design 50,000 50,000 50,000 0 19B2507M Advance Parks Design 75,000 75,000 75,000 75,000 0 19B2502M Melbourne Contemporary Pavilion 300,000 300,000 307,586 (27,586) 19B2603M Better Bids - Development of Capital Works Program 50,000 50,000 51,105 (1,105)		•	•				
19B2507M Advance Parks Design 75,000 75,000 75,000 0 19B2602M Melbourne Contemporary Pavilion 300,000 300,000 327,586 (27,586) 19B2603M Better Bids - Development of Capital Works Program 50,000 50,000 51,105 (1,105) 19B3327M Green Our City Strategic Action Plan implementation 1,921,988 1,921,988 1,961,176 (44,188) * 19B3351M Urban Forest Health (Pest and disease management) 282,000 282,000 306,672 (24,672) 19B3352M Connecting people with nature 70,000 70,000 69,035 965 19B4110M Creative Spaces Maintenance 63,309 63,309 68,046 (4,737) 19B4111M ArtPlay Theatre Equipment and Furniture Maintenance 20,000 20,000 20,007 (77) 19B4112M Signal Theatre Equipment and Furniture Maintenance 20,000 20,000 19,576 124 19B4113M Arts House Annual Maintenance of Theatrical Equipment 20,000 20,000 19,572 428 19B4118M		•	•				
19B2602M Melbourne Contemporary Pavilion 300,000 300,000 327,586 (27,586) 19B2603M Better Bids - Development of Capital Works Program 50,000 50,000 51,105 (1,105) 19B3327M Green Our City Strategic Action Plan implementation 1,921,988 1,921,988 1,966,176 (44,188) * 19B3351M Urban Forest Health (Pest and disease management) 282,000 282,000 306,672 (24,672) 19B3352M Connecting people with nature 70,000 70,000 69,035 965 19B4110M Creative Spaces Maintenance 63,309 63,309 68,046 (4,737) 19B4111M ArtPlay Theatre Equipment and Furniture Maintenance 20,000 20,000 20,007 (77) 19B4112M Signal Theatre Equipment and Furniture Maintenance 20,000 20,000 19,876 124 19B4113M Meat Market – Maintenance of Technical equipment 40,000 30,000 19,572 428 19B4118M Public Art Melbourne - LAB and Maintenance 150,000 150,000 254,169 (104,169) *		•	•				
19B2603M Better Bids - Development of Capital Works Program 50,000 50,000 51,105 (1,105) 19B3327M Green Our City Strategic Action Plan implementation 1,921,988 1,921,988 1,966,176 (44,188) * 19B3351M Urban Forest Health (Pest and disease management) 282,000 282,000 306,672 (24,672) 19B3352M Connecting people with nature 70,000 70,000 69,035 965 19B4110M Creative Spaces Maintenance 63,309 63,309 68,046 (4,737) 19B4111M ArtPlay Theatre Equipment and Furniture Maintenance 20,000 20,000 20,007 (77) 19B4112M Signal Theatre Equipment and Furniture Maintenance 20,000 20,000 19,876 124 19B4113M Arts House Annual Maintenance of Technical equipment 20,000 20,000 19,572 428 19B4115M Public Art Melbourne - LAB and Maintenance 150,000 150,000 254,169 (104,169) * (1984119M Capital Maintenance of the Art and Heritage Collection 200,000 200,000 207,633 (7,633) 19B4026M Library and Community Hubs Renewal and Maintenance 300,000 300,000 183,431 116,569 19B4102M Melbourne Fashion Week Asset Maintenance and Install 45,000 45,000 44,641 359 19B5102M Christmas Festival Decorations Program - Maintenance 200,000 200,000 199,999 1 19B5203M Wayfinding signage program - Maintenance 60,000 60,000 67,793 (7,793)		<u> </u>	•		· ·		
19B3327M Green Our City Strategic Action Plan implementation 1,921,988 1,921,988 1,966,176 (44,188) * 19B3351M Urban Forest Health (Pest and disease management) 282,000 282,000 306,672 (24,672) 19B3352M Connecting people with nature 70,000 70,000 69,035 965 19B4110M Creative Spaces Maintenance 63,309 63,309 68,046 (4,737) 19B4111M ArtPlay Theatre Equipment and Furniture Maintenance 20,000 20,000 20,007 (77) 19B4112M Signal Theatre Equipment and Furniture Maintenance 20,000 20,000 19,876 124 19B4113M Meat Market – Maintenance of Technical equipment 20,000 20,000 19,572 428 19B4118M Arts House Annual Maintenance of Theatrical Equipment 40,000 40,000 30,211 9,789 19B4119M Capital Maintenance of the Art and Heritage Collection 200,000 254,169 (104,169) * 19B4426M Library and Community Hubs Renewal and Maintenance 300,000 300,000 183,431 116,569 <td></td> <td>· ·</td> <td>-</td> <td></td> <td></td> <td>` '</td> <td></td>		· ·	-			` '	
19B3351M Urban Forest Health (Pest and disease management) 282,000 282,000 306,672 (24,672) 19B3352M Connecting people with nature 70,000 70,000 69,035 965 19B4110M Creative Spaces Maintenance 63,309 63,309 68,046 (4,737) 19B4111M ArtPlay Theatre Equipment and Furniture Maintenance 20,000 20,000 20,007 (77) 19B4112M Signal Theatre Equipment and Furniture Maintenance 20,000 20,000 19,876 124 19B4113M Meat Market – Maintenance of Technical equipment 20,000 20,000 19,572 428 19B4115M Arts House Annual Maintenance of Theatrical Equipment 40,000 40,000 30,211 9,789 19B4118M Public Art Melbourne - LAB and Maintenance 150,000 150,000 254,169 (104,169) * 19B4119M Capital Maintenance of the Art and Heritage Collection 200,000 200,000 207,633 (7,633) 19B4426M Library and Community Hubs Renewal and Maintenance 300,000 300,000 183,431 116,569						` '	+
19B3352M Connecting people with nature 70,000 70,000 69,035 965 19B4110M Creative Spaces Maintenance 63,309 63,309 68,046 (4,737) 19B4111M ArtPlay Theatre Equipment and Furniture Maintenance 20,000 20,000 20,007 (77) 19B4112M Signal Theatre Equipment and Furniture Maintenance 20,000 20,000 19,876 124 19B4113M Meat Market – Maintenance of Technical equipment 20,000 20,000 19,572 428 19B4115M Arts House Annual Maintenance of Theatrical Equipment 40,000 40,000 30,211 9,789 19B4118M Public Art Melbourne - LAB and Maintenance 150,000 150,000 254,169 (104,169) * 19B4119M Capital Maintenance of the Art and Heritage Collection 200,000 200,000 207,633 (7,633) 19B4426M Library and Community Hubs Renewal and Maintenance 300,000 300,000 183,431 116,569 19B5102M Melbourne Fashion Week Asset Maintenance and Install 45,000 45,000 44,641 359 </td <td></td> <td>· · · · · · · · · · · · · · · · · · ·</td> <td></td> <td></td> <td></td> <td></td> <td></td>		· · · · · · · · · · · · · · · · · · ·					
19B4110M Creative Spaces Maintenance 63,309 63,309 68,046 (4,737) 19B4111M ArtPlay Theatre Equipment and Furniture Maintenance 20,000 20,000 20,007 (77) 19B4112M Signal Theatre Equipment and Furniture Maintenance 20,000 20,000 19,876 124 19B4113M Meat Market – Maintenance of Technical equipment 20,000 20,000 19,572 428 19B4115M Arts House Annual Maintenance of Theatrical Equipment 40,000 40,000 30,211 9,789 19B4118M Public Art Melbourne - LAB and Maintenance 150,000 150,000 254,169 (104,169) * 19B4119M Capital Maintenance of the Art and Heritage Collection 200,000 200,000 207,633 (7,633) 19B4426M Library and Community Hubs Renewal and Maintenance 300,000 300,000 183,431 116,569 19B4427M YMCA Managed Recreation Facility Equipment Renewal and Maint 150,000 45,000 44,641 359 19B5102M Melbourne Fashion Week Asset Maintenance 2,135,000 2,135,000 1,999,302 <td></td> <td>,</td> <td>•</td> <td></td> <td>,</td> <td>` '</td> <td></td>		,	•		,	` '	
19B4111M ArtPlay Theatre Equipment and Furniture Maintenance 20,000 20,000 20,007 (77) 19B4112M Signal Theatre Equipment and Furniture Maintenance 20,000 20,000 19,876 124 19B4113M Meat Market – Maintenance of Technical equipment 20,000 20,000 19,572 428 19B4115M Arts House Annual Maintenance of Theatrical Equipment 40,000 40,000 30,211 9,789 19B4118M Public Art Melbourne - LAB and Maintenance 150,000 150,000 254,169 (104,169) * 19B4119M Capital Maintenance of the Art and Heritage Collection 200,000 200,000 207,633 (7,633) 19B4426M Library and Community Hubs Renewal and Maintenance 300,000 300,000 183,431 116,569 19B4427M YMCA Managed Recreation Facility Equipment Renewal and Maint 150,000 150,000 149,921 79 19B5102M Melbourne Fashion Week Asset Maintenance and Install 45,000 45,000 44,641 359 19B5108M Moomba Festival - Parade Floats Maintenance 200,000 200,000			•				
19B4112M Signal Theatre Equipment and Furniture Maintenance 20,000 20,000 19,876 124 19B4113M Meat Market – Maintenance of Technical equipment 20,000 20,000 19,572 428 19B4115M Arts House Annual Maintenance of Theatrical Equipment 40,000 40,000 30,211 9,789 19B4118M Public Art Melbourne - LAB and Maintenance 150,000 150,000 254,169 (104,169) * 19B4119M Capital Maintenance of the Art and Heritage Collection 200,000 200,000 207,633 (7,633) 19B4426M Library and Community Hubs Renewal and Maintenance 300,000 300,000 183,431 116,569 19B4427M YMCA Managed Recreation Facility Equipment Renewal and Maint 150,000 150,000 149,921 79 19B5102M Melbourne Fashion Week Asset Maintenance and Install 45,000 45,000 44,641 359 19B5108M Moomba Festival Decorations Program - Maintenance 200,000 200,000 199,999 1 19B5203M Wayfinding signage program - Maintenance 60,000 60,000 <td< td=""><td></td><td>•</td><td></td><td></td><td></td><td></td><td></td></td<>		•					
19B4113M Meat Market – Maintenance of Technical equipment 20,000 20,000 19,572 428 19B4115M Arts House Annual Maintenance of Theatrical Equipment 40,000 40,000 30,211 9,789 19B4118M Public Art Melbourne - LAB and Maintenance 150,000 150,000 254,169 (104,169) * 19B4119M Capital Maintenance of the Art and Heritage Collection 200,000 200,000 207,633 (7,633) 19B4426M Library and Community Hubs Renewal and Maintenance 300,000 300,000 183,431 116,569 19B4427M YMCA Managed Recreation Facility Equipment Renewal and Maint 150,000 150,000 149,921 79 19B5102M Melbourne Fashion Week Asset Maintenance and Install 45,000 45,000 44,641 359 19B5104M Christmas Festival Decorations Program - Maintenance 2,135,000 2,135,000 1,999,302 135,698 19B5203M Moomba Festival - Parade Floats Maintenance 60,000 60,000 67,793 (7,793)		•					
19B4115M Arts House Annual Maintenance of Theatrical Equipment 40,000 40,000 30,211 9,789 19B4118M Public Art Melbourne - LAB and Maintenance 150,000 150,000 254,169 (104,169) * 19B4119M Capital Maintenance of the Art and Heritage Collection 200,000 200,000 207,633 (7,633) 19B4426M Library and Community Hubs Renewal and Maintenance 300,000 300,000 183,431 116,569 19B4427M YMCA Managed Recreation Facility Equipment Renewal and Maint 150,000 150,000 149,921 79 19B5102M Melbourne Fashion Week Asset Maintenance and Install 45,000 45,000 44,641 359 19B5104M Christmas Festival Decorations Program - Maintenance 2,135,000 2,135,000 1,999,302 135,698 19B5108M Moomba Festival - Parade Floats Maintenance 200,000 200,000 199,999 1 19B5203M Wayfinding signage program - Maintenance 60,000 60,000 67,793 (7,793)		•		1			
19B4118M Public Art Melbourne - LAB and Maintenance 150,000 150,000 254,169 (104,169) * 19B4119M Capital Maintenance of the Art and Heritage Collection 200,000 200,000 207,633 (7,633) 19B4426M Library and Community Hubs Renewal and Maintenance 300,000 300,000 183,431 116,569 19B4427M YMCA Managed Recreation Facility Equipment Renewal and Maint 150,000 150,000 149,921 79 19B5102M Melbourne Fashion Week Asset Maintenance and Install 45,000 45,000 44,641 359 19B5104M Christmas Festival Decorations Program - Maintenance 2,135,000 2,135,000 1,999,302 135,698 19B5108M Moomba Festival - Parade Floats Maintenance 200,000 200,000 199,999 1 19B5203M Wayfinding signage program - Maintenance 60,000 60,000 67,793 (7,793)		• •					
19B4119M Capital Maintenance of the Art and Heritage Collection 200,000 200,000 207,633 (7,633) 19B4426M Library and Community Hubs Renewal and Maintenance 300,000 300,000 183,431 116,569 19B4427M YMCA Managed Recreation Facility Equipment Renewal and Maint 150,000 150,000 149,921 79 19B5102M Melbourne Fashion Week Asset Maintenance and Install 45,000 45,000 44,641 359 19B5104M Christmas Festival Decorations Program - Maintenance 2,135,000 2,135,000 1,999,302 135,698 19B5108M Moomba Festival - Parade Floats Maintenance 200,000 200,000 199,999 1 19B5203M Wayfinding signage program - Maintenance 60,000 60,000 67,793 (7,793)		• •	•				*
19B4426M Library and Community Hubs Renewal and Maintenance 300,000 300,000 183,431 116,569 19B4427M YMCA Managed Recreation Facility Equipment Renewal and Maint 150,000 150,000 149,921 79 19B5102M Melbourne Fashion Week Asset Maintenance and Install 45,000 45,000 44,641 359 19B5104M Christmas Festival Decorations Program - Maintenance 2,135,000 2,135,000 1,999,302 135,698 19B5108M Moomba Festival - Parade Floats Maintenance 200,000 200,000 199,999 1 19B5203M Wayfinding signage program - Maintenance 60,000 60,000 67,793 (7,793)			•	•			
19B4427M YMCA Managed Recreation Facility Equipment Renewal and Maint 150,000 150,000 149,921 79 19B5102M Melbourne Fashion Week Asset Maintenance and Install 45,000 45,000 44,641 359 19B5104M Christmas Festival Decorations Program - Maintenance 2,135,000 2,135,000 1,999,302 135,698 19B5108M Moomba Festival - Parade Floats Maintenance 200,000 200,000 199,999 1 19B5203M Wayfinding signage program - Maintenance 60,000 60,000 67,793 (7,793)			•			, ,	
19B5102M Melbourne Fashion Week Asset Maintenance and Install 45,000 45,000 44,641 359 19B5104M Christmas Festival Decorations Program - Maintenance 2,135,000 2,135,000 1,999,302 135,698 19B5108M Moomba Festival - Parade Floats Maintenance 200,000 200,000 199,999 1 19B5203M Wayfinding signage program - Maintenance 60,000 60,000 67,793 (7,793)							
19B5104M Christmas Festival Decorations Program - Maintenance 2,135,000 1,999,302 135,698 19B5108M Moomba Festival - Parade Floats Maintenance 200,000 200,000 199,999 1 19B5203M Wayfinding signage program - Maintenance 60,000 60,000 67,793 (7,793)		• • • •					
19B5108M Moomba Festival - Parade Floats Maintenance 200,000 200,000 199,999 1 19B5203M Wayfinding signage program - Maintenance 60,000 60,000 67,793 (7,793)			•				
19B5203M Wayfinding signage program - Maintenance 60,000 60,000 67,793 (7,793)		3					
			•				
TOTAL MAINTENANCE PROJECTS 12,877,297 12,877,297 14,861,818 (1,984,521)	19B5203M	vvayıındıng signage program - Maintenance	60,000	60,000	67,793	(7,793)	
		TOTAL MAINTENANCE PROJECTS	12,877,297	12,877,297	14,861,818	(1,984,521)	

2019-20 Cou**Parije/\@2ksfP46**gram Fourth Quarter Project Listing



		Annual	YTD	YTD	Varianc
Project No.	CAPITAL PROJECTS	Budget	Budget	Actual	Fav/(Unfav
13G8103N		835,182	835,182	(29.475)	863,657
14G1301N	Living Victoria Fund Queen Victoria Market Precinct Renewal Project (QVMPR) Progr	15,000,000	15,000,000	(28,475) 16,216,988	(1,216,988
14G1301N 14G8111N	Southbank Boulevard Upgrading	18,726,502	18,726,502	2,799,098	15,927,404
15B3101N	City Road Improvement	218,632	218,632	125,457	93,175
15G7923N	North Melbourne Reserve New Landscaping & Synthetic Court In	0	0	123,437	93,173
15G7925N 15G8135N		1,474,086	1,474,086		36,072
	Boyd New Park			1,438,014	30,072
16B1376N 16B1423N	Flood Mitigation – Whiteman Street/Clarendon Street Emissions Reduction Plan	51,548 0	51,548 0	51,548 39,850	
					(39,850
16B3318N	Greening Melbourne Implementation Plan	25,000	25,000	(301,950)	326,950
16B3319N	Green Your Laneway Pilot Projects	0	0	(79,429)	79,429
16B3320N	AMCOR Water Pipeline	120,783	120,783	37,000	83,783
16B3333N	Lincoln Square (Landscape Concept Plan)	4,774,342	4,774,342	2,736,342	2,038,000
16B3401N	Reimagining Ground Floor Administration Building	55,320	55,320	0	55,320
16B4504N	Lady Huntingfield Child Care Centre - Upgrade	9,270,000	9,270,000	7,613,342	1,656,658
17B1358N	Bicycle Improvement Program	314,000	314,000	314,000	(0
17B1361N	Road Safety Program	32,641	32,641	32,641	(
17B1401N	City Baths Master Planning	0	0	(205,150)	205,150
17B1404N	KENSINGTON COMMUNITY RECREATION CENTRE REDEVELOPME	1,251,956	1,251,956	348,313	903,643
17B1410R	Kathleen Styme Post Occupancy Review Works	1,528	1,528	5,362	(3,834
17B1417R	Property Services DDA Works	0	0	7,900	(7,900
17B1503N	Southbank Promenade - Landscape Upgrade	67,124	67,124	65,690	1,434
17B1507R	Parks Renewal Works Program	0	0	0	(0
17B2201N	Munro Community Hub	55,758	55,758	0	55,758
17B3201R	North Melbourne Community Centre	0	0	(61,029)	61,029
17B3303N	Fawkner Park Master Plan implementation	653,054	653,054	410,000	243,054
17B3334N	North Bank Open Space & Public Realm Projects	2,003,332	2,003,332	395,375	1,607,957
17B3335N	Open Space Strategy Park Expansion Program	280,886	280,886	85,364	195,52
17B3346N	Les Erdi Plaza	82,922	82,922	96,435	(13,51
17B3347N	Memorials	50,000	50,000	53,974	(3,974
17B4101N	Public Art Melbourne (Growth Areas)	0	0	0	(5,5)
17B4102N	Public Art Melbourne and Collection	0	0	(35,111)	35,11 ²
18B0301R	IT Renewal	0	0	(20,194)	20,194
18B0303N	New Business Initiatives	1,401,505	1,401,505	1,041,270	360,23
18B0304N	New CoM Desktop Environment	353,388	353,388	353,388	300,230
18B0305N	What's On Enhanced Customer Experience	44,879	44,879	44,879	(
18B1201N	New OCS Equipment	373,340	373,340	59,417	
	• •	233,383	233,383		313,923 18,768
18B1306N	Elizabeth Street South Streetscape Improvements		,	214,615	
18B1323R	Corporate Fleet Replacement	0	0	(4,060)	4,060
18B1325N	Pedestrian Monitoring Program - Expansion of sensor network	16,462	16,462	17,038	(576
18B1346R	Victorian Grants Commission - Local Road Funding	370,535	370,535	0	370,53
18B1351R	Waterproofing of Webb Bridge and Sandridge Foot Bridge	140,000	140,000	138,645	1,35
18B1367N	New Public Toilets - Harbour Esplanade, Docklands	282,344	282,344	373,689	(91,345
18B1368N	Installation of Security Bollards – Melbourne East Police St	0	0	132,266	(132,266
18B1369N	Melbourne CBD Protective Security Works Program	27,368,692	27,368,692	11,726,819	15,641,873
18B1406R	Parks Renewal Program	586,158	586,158	448,296	137,862
18B1409R	Parks Tree Planting and Replacement Program	0	0	(0)	(
18B1414N	Waterways Operations Precinct	242,190	242,190	500	241,690
18B1422N	Furniture and Equipment New Purchases	20,080	20,080	9,595	10,48
18B1423R	Property Services Accommodation Improvements and Renewal	16,198	16,198	19,663	(3,465
18B1426R	Property Services DDA Works	37,000	37,000	41,537	(4,537
18B1427R	Occupancy Permit and Site Safety Works	0	0	5,514	(5,514
18B1428R	Property Services Hazardous Materials Remediation Program	0	0	78,330	(78,330
18B1430R	Radio Frequency Identification (RFID) for Furniture and Whit	61,680	61,680	(5,000)	66,68
18B1431R	City Baths Master Plan Stage II	0	0	(115,319)	115,31
18B1432R	Property Services Renewal Works	0	0	2,478	(2,478
18B1433N	132 Kavanagh Street - Sale of land	0	0	5,584	(5,584
18B2004N	Town Hall Buildings Restoration and Refurbishment	4,202,300	4,202,300	2,770,585	1,431,71
18B2005N	Bourke Street Precinct Redevelopment	1,893,029	1,893,029	701,547	1,191,482
18B3106R	City Road Master Plan	436,748	436,748	31,282	405,466
	·				
18B3304N	Princes Park Master Plan Implementation	24,679	24,679	32,804	(8,125
18B3342N	Woody Meadow project	1,650 47,749	1,650 47,749	3,700 50,529	(2,050 (2,780
18B3345R	UL Climate Adaptation Renewal Works				

2019-20 Cou**PagieVa3kefP46**gram Fourth Quarter Project Listing



Blassaser Southbank Promesade upgrade 2019-88							_
1883360N Community Private Community Pri	Duningt No.		Annual	YTD	YTD	Variance	
1883350N Green our City Strategic Action Pain - Regulatory chunges to 55,233 65,523 1,080,485 273,811 1883356N 1,000 140 400 400,000 1883356N 1,000 140 400 400,000 140 400 400,000 1883356N 1,000 140 400 400,000 140 400 400,000 140 400 400,000 140 400 400,000		Southbank Promenade upgrade					
1,000,000 1,000		. 5			•		
1883/407N Community Innovation Lab (4,08)			·		, , ,		
18834407N Redevelop the Census of Land Use and Employment system (Smar 1893409) Membourne Innovation District (MID) Urban Realm 000,000 000,000 (125,180) 725,180 73,18							
1883440N Melbourne Innovation District (MID) Test Stee 10.210 10.210 10.210 12.5180 7.258 188341N Melbourne Innovation District (MID) Test Stee 10.210 10.210 10.210 12.5180 7.258 188341N Melbourne Innovation District (MID) Test Stee 10.210 10.210 10.210 10.210 12.5180 7.258 188341N Melbourne Innovation District (MID) Test Stee 10.210 10.00000 10.00000 832,349 167,681 188341R Melbourne Innovation District (MID) Test Stee 10.00000 10.00000 832,349 167,681 188441R Melbourne Innovation Innovation 10.00000 10.00000 10.00000 1836,349 167,681 188441R Melbourne Innovation Innovation 10.00000 10.00000 10.00000 1836,349 167,681 188441R Melbourne Innovation Innovation Innovation 12.750 17.750 11.670 168,695 188441R Melbourne Innovation Innovation Innovation 12.750 12.750 11.670 12.750 12.750 11.670 12.750 12.		•				, ,	
1883410N Metbourne Innovation District (MID) Test Siass 10,210 10,210 2,245 27,288 1883418N City Analytics 56,950 58,850 49,125 3,825 1883418N City Analytics 10,000 10,000 10,000 10,000 10,000 10,000 11,0			·		•		
188341N Melbourne Innovation District (MID) Test Silaes 10.210 10.210 2.942 7.288 188341N Melbourne 1.000,000 1.000,00		(, ,	·		·		* #
1883419N Cly Annalytics 58,350 58,950 49,125 9,825 186419R 1,000,000 1,000,000 151,000		` ,	·		, ,		#
1884118N Public Art Melhourne 1,000,000 1,000,000 832,349 167,651 1884118N Creative Spaces Website Redevelopment 95,000 95,000 151,000 (65,600) 1884302R Smoke-frea Areas Initiative 43,007 43,007 43,007 61,702 (6,895) 1884419N Sporting Pavilino Gas Bottle BIBG Storage 0 0 9,406 (9,406) 18844218N Sporting Pavilino Gas Bottle BIBG Storage 127,750 127,750 116,476 11274 1884450N Murio Community Hub 1,996,714 1,996,714 210,013 120,000 188,940 342,103 52,078 1885450N Carton Central Learning Precinct – ELC and Family Services 394,209 394,209 342,103 52,078 1885150ZR Christmas Featival Program – Decoration renewal 124,000 124,000 119,395 4,615 180,000 188,000 193		` ,	·		•		
188419R Creative Spaces Website Redevelopment		• •			·		
1888449TN Sporting-Pavisino Floor Handling Regulation Improvements 43,007 43,007 51,702 (8,889) 1884449TN Sporting-Pavisino Floor Handling Regulation Improvements 450,000 450,000 83,503 36,849 1884424TN Sporting-Pavisino Flag Routing 127,750 127,750 127,750 116,476 1124 1884424TN Sporting-Pavisino Flag Routing 127,750 127,750 127,750 116,476 1124 1884450TN Cardino Central Learning Precinct – ELC and Family Services 394,299 394,299 342,193 52,079 1885102R Christmas Festival Program – Decoration renewal 14,000 124,000 12,942 (12,481) 12,885,201					•	,	*
		·			•	, ,	
					•		
1884/268P					•		
1884500N Murro Community Hub 1.996,714 1.996,7					•	` '	
BBB507N Carlton Central Learning Precinct - ELC and Family Services 394,209 342,130 \$2,079 \$1885107R Christians Fasibiat Program - Decoration renewal 124,000 124,000 119,385 4,615 \$1885107R Premier Event - Asset refurbishment 21,000 12,842 (12,842) (12		<u> </u>			•		,,
1885102R		•					#
Pamelier Event - Asset refurbishment		·	·		·		
1885205N Wayfinding signage program — Extending signs to priority are 21,875 23,102 14,827 1385205N 138,704 130,204 120,868 1880201N Source to Pay Project Phase 2 0 0 178,211 (178,211) * (178,21		~	•		•		
18B6205N Melbourne Town Hall (visitor services) - Staige 2 133,704 133,704 130,241 120,680 18B6201N Source to Pay Project Phase 2 0 0 178,211 (178,211)* 19B0302N Tech Mod - New 9,515,000 9,515,000 7,469,720 2,045,280 49B0302R Tech Mod - New 5,500,000 5,600,000					•	, ,	
1980201N Source to Pay Project Phase 2		, , , , , , , , , , , , , , , , , , , ,	·		•	` '	
1980302N		, ,	·			,	
19B0303R Tech Mod - Renew 5,600,000 5,600,000 5,443,190 156,810 19B1333R DDA Compliance - Infrastructure 500,000 500,000 500,000 500,000 319B1338R Flood Mitigation Renewal 1,900,000 1,900,000 1,899,881 319 19B1336R Kerb and Channel Renewal 1,700,000 1,700,000 2,600,000 (900,000) 49B1339R Stree Furniture Renewal 400,000 400,000 394,140 5,860 19B1339R Roads to Recovery program 323,947 323,947 488,698 (144,751) * 19B1347R Victorian Grants Commission - Local Road Funding 673,454 673,454 731,559 (58,105) * 19B1343R Roadsway Renewal 4,500,000 4,500,000 6,535,145 (2,035,145) 19B1343R Footpath Renewal 4,500,000 4,500,000 6,535,145 (2,035,145) 19B1346R Banner Pole Renewal 4,500,000 30,000 30,112 (112) 19B1347R Waterproofing Sandridge Foot Bridge 185,000 165,000 4,500,000 7,600		• •				, ,	
1981333R DOA Compliance - Infrastructure 500,000 500,000 1,899,881 319 1981338R Diad Mitigation Renewal 1,700,000 1,900,000 1,899,881 319 1981337R Compliance - Infrastructure 1,700,000 1,000				<i>'</i>			
1981334R Flood Mitigation Renewal 1,900,000 1,900,000 1,890,681 319 1981336R 1981336R 1981336R 1,000,000 1,700,000 2,600,000 (900,000) 1,981337R Kerb and Channel Renewal 1,000,000 1,000,000 1,000,000 0 1,000,000 1,000,000 1,000,000 1,000,000 1,000,000 1,000,000 1,000,000 1,000,000 1,000,000 1,000,000 1,000,000 1,000,000 1,000,000 1,000,000 1,000,000 1,000,000 1,000,000 394,140 5,860 1,891,341R Koads to Recovery program 323,947 486,898 (144,751) 1,981,341R Victorian Grants Commission - Local Road Funding 673,454 673,454 731,559 (58,105) * (1981)343R Roadway Renewal 4,500,000 4,500,000 4,500,000 4,766,435 (2083,145) 1,981,346R Banner Pole Renewal 30,000 30,000 30,100 30,112 (1112) 1,981,347R Waterproofing Sandridge Foot Bridge 165,000 165,000 165,000 165,000 (0) 1,981,350R Evan Walker Bridge Painting 250,000 250,000 250,000 0 (0) 1,981,350R Melbourne City Marina Renewal 60,000 60,000 8,040 51,960 1,981,351N New Drainage Infrastructure 310,000		Tech Mod – Renew	5,600,000			156,810	*
19B1336R Drains renewal 1,700,000 1,700,000 2,800,000 (900,000) # 19B1339R Street Furniture Renewal 1,000,000 1,000,000 1,000,000 0 0 19B1339R Street Furniture Renewal 400,000 400,000 334,140 5,860 144,751) * (19B13430R Roads to Recovery program 323,947 323,947 468,698 (144,751) * (158,105)		•	500,000		•	0	
19B1337R Kerb and Channel Renewal 1,000,000 1,000,000 0,000,000 0,000,000 1,000,000 0,000,000 1,000,000 3,		Flood Mitigation Renewal					
1981339R Street Furniture Renewal 400,000 400,000 394,140 5,860 1981340R Roads to Recovery program 323,947 323,947 323,947 486,698 (144,751) * 1981341R Victorian Grants Commission – Local Road Funding 673,454 673,454 731,559 (58,105) * 1981343R Roadway Renewal 4,500,000 4,500,000 6,535,145 (2,035,145) # 1981344R Footpath Renewal 4,500,000 4,500,000 30,000 30,112 (112) 1981347R Banner Pole Renewal 30,000 30,000 30,112 (112) 1981347R Waterproofing Sandridge Foot Bridge 165,000 165,000 165,000 (0) 1981339R Evan Walker Bridge Painting 250,000 250,000 250,000 0 1981351N New Drainage Infrastructure 310,000 310,000 310,000 (0) 1981353N Walking Flan 445,000 345,000 32,75,000 1,054,978 2,220,022 * * 1981353N Walking Flan 445,000 445,000 594,879 (149,879) 1981358N Road Safety Program 270,000 270,000 477,363 (207,363) # 1981358N Pump Station Upgrade - Stubbs Street 2,000,000 300,000 300,000 478,860 1,521,160 * 1,981358N Pump Station Upgrade - Stubbs Street 2,000,000 360,000 360,000 478,860 1,521,160 * 1,981368N Replace Digital Radio Network 360,000 360,000 360,000 0 478,860 1,521,160 * 4,781,173 4,		Drains renewal				(900,000)	#
19B1341R Roads to Recovery program 323,947 323,947 488,698 (144,751) * (19B1341R Victorian Grants Commission - Local Road Funding 673,454 731,559 (58,105) * (58,105) * (19B13434R Roadway Renewal 4,500,000 4,500,000 4,500,000 4,786,435 (286,435) * (28	19B1337R	Kerb and Channel Renewal	1,000,000	1,000,000	1,000,000	0	
19B1341R Victorian Grants Commission - Local Road Funding	19B1339R	Street Furniture Renewal	400,000	400,000	394,140	5,860	
19B1343R Roadway Renewal 4,500,000 4,500,000 6,535,145 (2,035,145) # 19B1344R Footpath Renewal 4,500,000 4,500,000 3,000 30,000	19B1340R	Roads to Recovery program	323,947	323,947	468,698	(144,751)	*
19B1344R Footpath Renewal 4,500,000 4,500,000 4,786,435 (286,435) * 7, 19B1346R Banner Pole Renewal 30,000 30,000 30,112 (112) 19B1347R Waterproofing Sandridge Foot Bridge 165,000 165,000 165,000 0, 00 19B1349R Evan Walker Bridge Painting 250,000 250,000 250,000 0 0 19B1350R Melbourne City Marina Renewal 60,000 30,	19B1341R	Victorian Grants Commission - Local Road Funding	673,454	673,454	731,559	(58,105)	*
19B1346R Banner Pole Renewal 30,000 30,000 30,112 (112) 19B1347R Waterproofing Sandridge Foot Bridge 165,000 165,000 250,000 250,000 0 19B1349R Evan Walker Bridge Painting 250,000 250,000 250,000 0 19B1350R Melbourne City Marina Renewal 60,000 60,000 310,000 310,000 0 19B1353N New Drainage Infrastructure 310,000 310,000 310,000 300,000 310,000 1054,978 2,220,022 * * * * * * * * * * * * * * * * * *	19B1343R	Roadway Renewal	4,500,000	4,500,000	6,535,145	(2,035,145)	#
19B1347R Waterproofing Sandridge Foot Bridge 165,000 165,000 165,000 165,000 0 18B1349R Evan Walker Bridge Painting 250,000 250,000 250,000 0 0 0 19B1350R Melbourne City Marina Renewal 60,000 60,000 8,040 51,960 19B1351N New Drainage Infrastructure 310,000 310,000 310,000 310,000 0 0 19B1352N Major Streetscape Improvements 3,275,000 3,275,000 1,054,978 2,220,022 51,961 31,961	19B1344R	Footpath Renewal	4,500,000	4,500,000	4,786,435	(286,435)	* #
19B1349R Evan Walker Bridge Painting 250,000 250,000 0 19B1350R Melbourne City Marina Renewal 60,000 60,000 3,000 51,960 19B1351N New Drainage Infrastructure 310,000 310,000 100 19B1352N Major Streetscape Improvements 3,275,000 3,275,000 1,054,978 2,220,022 *,7 19B1353N Walking Plan 445,000 445,000 594,879 (149,879) (149,879) 1,952,150 *,9 4,9 (149,879) (149,879) 1,9 1,9 4,9 (149,879) 1,9 1,9 1,9 1,9 4,9 1,9	19B1346R	Banner Pole Renewal	30,000	30,000	30,112	(112)	,
19B1350R Melbourne City Marina Renewal 60,000 60,000 8,040 51,960 19B1351N New Drainage Infrastructure 310,000 310,000 310,000 (0) 19B1352N Major Streetscape Improvements 3,275,000 3,275,000 3,275,000 1,054,978 2,220,022 * 7,1981353N Walking Plan 445,000 445,000 445,000 594,879 (149,879) 19B1354N Road Safety Program 270,000 270,000 477,363 (207,363) # (19B1355N Pump Station Upgrade - Stubbs Street 2,000,000 2,000,000 478,850 1,521,150 * 7,1981353N New Footpaths 300,000 300,000 300,000 0 19B1363N New Footpaths 300,000 300,000 300,000 0 19B1363N Replace Digital Radio Network 360,000 360,000 360,000 0 19B1363N Replace Digital Radio Network 360,000 360,000 360,000 0 19B1364R Parking Meter Renewal 960,000 960,000 958,481 1,520 19B1368N Pedestrian Monitoring Program - Expansion of sensor network 100,000 100,000 90,168 9,832 19B1373N Cycle Infrastructure 2,500,000 2,500,000 2,500,000 22,5771 2,374,229 * 7,19B1378N Exhibition Street Bike Lane 2,600,000 2,500,000 2,500,000 2,507,71 2,374,229 * 7,19B1406R Parks Renewal Program 7,100,000 7,100,000 5,091,426 2,008,574 19B1406R Parks Renewal Program 7,100,000 7,100,000 349,727 27,273 19B1406R Parks Renewal Program 377,000 377,000 377,000 349,727 27,273 19B1422R Rensington Stockyard Precinct Works 300,000 300,000 285,927 14,073 19B1428R Property Services DDA Works 300,000 300,000 2,4168 475,832 47,8429 47,	19B1347R	Waterproofing Sandridge Foot Bridge	165,000	165,000	165,000	(0))
19B1351N New Drainage Infrastructure 310,000 310,000 310,000 (0) 19B1352N Major Streetscape Improvements 3,275,000 3,275,000 1,054,978 2,220,022 * f 19B1353N Walking Plan 445,000 445,000 594,879 (149,879) 19B1354N Road Safety Program 270,000 270,000 477,363 (207,363) # 19B1355N Pump Station Upgrade - Stubbs Street 2,000,000 2,000,000 478,850 1,521,150 * f 19B1366N New Footpaths 300,000 300,000 300,000 0 19B1363N Replace Digital Radio Network 360,000 360,000 360,000 478,41 1,520 19B1367R Corporate Fleet Replacement 285,000 285,000 958,481 1,520 19B1368N Pedestrian Monitoring Program - Expansion of sensor network 100,000 90,600 90,68 9,832 19B1378N Exhibition Street Bike Lane 2,500,000 2,500,000 2,500,000 225,771 2,374,229 * f 19B140RP Parks Renewal Prog	19B1349R	Evan Walker Bridge Painting	250,000	250,000	250,000	0	
19B1352N Major Streetscape Improvements 3,275,000 3,275,000 1,054,978 2,220,022 * # 19B1353N Walking Plan 445,000 445,000 594,879 (149,879) 19B1354N Road Safety Program 270,000 270,000 477,363 (207,363) # 19B1355N Pump Station Upgrade - Stubbs Street 2,000,000 2,000,000 478,850 1,521,150 * f 19B1356N New Footpaths 300,000 300,000 300,000 300,000 0 19B1362N Corporate Cameras viewed in Control room 90,000 90,000 85,709 4,291 19B1363N Replace Digital Radio Network 360,000 360,000 360,000 0 19B1364R Parking Meter Renewal 960,000 960,000 958,481 1,520 19B1368N Pedestrian Monitoring Program - Expansion of sensor network 100,000 100,000 90,168 9,832 19B1378N Cycle Infrastructure 2,500,000 2,500,000 2,005,924 494,076 # 19B1376N Exhibition Street Bike Lane	19B1350R	Melbourne City Marina Renewal	60,000	60,000	8,040	51,960	
19B1353N Walking Plan 445,000 445,000 594,879 (149,879) 19B1354N Road Safety Program 270,000 270,000 477,363 (207,363) # 19B1355N Pump Station Upgrade - Stubbs Street 2,000,000 2,000,000 478,850 1,521,150 * 19B1366N New Footpaths 300,000 300,000 300,000 300,000 0 19B1362N Corporate Cameras viewed in Control room 90,000 360,000 360,000 360,000 0 19B1363N Replace Digital Radio Network 360,000 360,000 360,000 0 0 19B1364R Parking Meter Renewal 980,000 960,000 958,481 1,520 19B1367N Corporate Fleet Replacement 285,000 285,000 54,781 230,219 # 19B1367N Pedestrian Monitoring Program - Expansion of sensor network 100,000 90,000 90,168 9,832 19B137N Cycle Infrastructure 2,500,000 2,500,000 2,505,924 494,076 #	19B1351N	New Drainage Infrastructure	310,000	310,000	310,000	(0))
19B1354N Road Safety Program 270,000 270,000 477,363 (207,363) # 19B1355N Pump Station Upgrade - Stubbs Street 2,000,000 2,000,000 478,850 1,521,150 * # 19B1356N New Footpaths 300,000 300,000 300,000 300,000 300,000 0 19B1362N Corporate Cameras viewed in Control room 90,000 90,000 360,000 360,000 0 19B1364R Parking Meter Renewal 960,000 960,000 958,481 1,520 19B1367R Corporate Fleet Replacement 285,000 285,000 54,781 230,219 # 19B1368N Pedestrian Monitoring Program - Expansion of sensor network 100,000 100,000 90,168 9,832 19B1373N Cycle Infrastructure 2,500,000 2,500,000 20,559,244 494,076 # 19B1377N Exhibition Street Bike Lane 2,600,000 2,500,000 225,771 2,374,229 *,4 19B1406R Parks Renewal Program 7,100,000 7,100,000	19B1352N	Major Streetscape Improvements	3,275,000	3,275,000	1,054,978	2,220,022	* #
19B1355N Pump Station Upgrade - Stubbs Street 2,000,000 2,000,000 478,850 1,521,150 * 19B1356N 19B1356N New Footpaths 300,000 300,000 300,000 300,000 0 19B1362N Corporate Cameras viewed in Control room 90,000 90,000 85,709 4,291 19B1363N Replace Digital Radio Network 360,000 360,000 360,000 0 19B1364R Parking Meter Renewal 960,000 960,000 958,481 1,520 19B1367R Corporate Fleet Replacement 285,000 285,000 54,781 230,219 # 19B1368N Pedestrian Monitoring Program - Expansion of sensor network 100,000 100,000 90,168 9,832 19B1377N Cycle Infrastructure 2,500,000 2,500,000 2,500,500 2,500,500 2,500,500 2,500,500 494,076 # 19B1377N Exhibition Street Bike Lane 2,600,000 2,600,000 225,771 2,374,229 * 19B1406R Parks Renewal Program 7,100,000 7,100,000 <t< td=""><td>19B1353N</td><td>Walking Plan</td><td>445,000</td><td>445,000</td><td>594,879</td><td>(149,879)</td><td>)</td></t<>	19B1353N	Walking Plan	445,000	445,000	594,879	(149,879))
19B1355N Pump Station Upgrade - Stubbs Street 2,000,000 2,000,000 478,850 1,521,150 * 4 19B1366N New Footpaths 300,000 300,000 300,000 300,000 0 19B1363N Corporate Cameras viewed in Control room 90,000 90,000 85,709 4,291 19B1363N Replace Digital Radio Network 360,000 360,000 360,000 0 19B1367R Corporate Fleet Renewal 960,000 980,000 58,481 1,520 19B1368N Pedestrian Monitoring Program - Expansion of sensor network 100,000 100,000 90,168 9,832 19B1373N Cycle Infrastructure 2,500,000 2,500,000 2,505,920 494,076 # 19B1377N Exhibition Street Bike Lane 2,600,000 2,600,000 225,771 2,374,229 * 19B1406R Parks Renewal Program 7,100,000 7,100,000 5,091,426 2,008,574 # 19B1410N Furniture and Equipment New Purchases 101,000 101,000 101,001 (1) <tr< td=""><td>19B1354N</td><td>Road Safety Program</td><td>270,000</td><td>270,000</td><td>477,363</td><td></td><td></td></tr<>	19B1354N	Road Safety Program	270,000	270,000	477,363		
19B1356N New Footpaths 300,000 300,000 300,000 0 19B1362N Corporate Cameras viewed in Control room 90,000 90,000 85,709 4,291 19B1363N Replace Digital Radio Network 360,000 360,000 360,000 0 19B1364R Parking Meter Renewal 960,000 960,000 958,481 1,520 19B1368N Pedestrian Monitoring Program - Expansion of sensor network 100,000 100,000 90,188 9,832 19B1373N Cycle Infrastructure 2,500,000 2,500,000 2,005,924 494,076 # 19B1377N Birrarung Marr Public Safety Project 0 0 38,276 (38,276) 1981406R Parks Renewal Program 7,100,000 7,100,000 5,091,426 2,008,574 # 19B1409R Waterways Renewal Program 377,000 377,000 349,727 27,273 1981410N Furniture and Equipment New Purchases 101,000 101,000 101,000 101,000 101,001 (1) 1981422R Kensington Stockyard Precinct Works 300,000			·		•		
19B1362N Corporate Cameras viewed in Control room 90,000 90,000 85,709 4,291 19B1363N Replace Digital Radio Network 360,000 360,000 360,000 0 19B1364R Parking Meter Renewal 960,000 960,000 958,481 1,520 19B1367N Corporate Fleet Replacement 285,000 285,000 54,781 230,219 # 19B1368N Pedestrian Monitoring Program - Expansion of sensor network 100,000 100,000 90,168 9,832 19B1373N Cycle Infrastructure 2,500,000 2,500,000 2,005,924 494,076 # 19B1377N Birrarung Marr Public Safety Project 0 0 38,276 (38,276) 19B1406R Parks Renewal Program 7,100,000 7,100,000 5,091,426 2,008,574 # 19B1410N Furniture and Equipment New Purchases 101,000 101,000 101,000 101,000 101,001 (1) 19B1422R Kensington Stockyard Precinct Works 175,000 175,000 10,438 164,562	19B1356N		300,000		300,000		
19B1363N Replace Digital Radio Network 360,000 360,000 360,000 19B1364R Parking Meter Renewal 960,000 960,000 958,481 1,520 19B1367R Corporate Fleet Replacement 285,000 285,000 54,781 230,219 # 19B1368N Pedestrian Monitoring Program - Expansion of sensor network 100,000 100,000 90,168 9,832 19B1373N Cycle Infrastructure 2,500,000 2,500,000 2,005,924 494,076 # 19B1377N Exhibition Street Bike Lane 2,600,000 2,600,000 225,771 2,374,229 *,4 19B1406R Parks Renewal Program 7,100,000 7,100,000 5,091,426 2,008,574 # 19B1409R Waterways Renewal Program 377,000 377,000 349,727 27,273 19B1410N Furniture and Equipment New Purchases 101,000 101,000 101,001 (1) 19B1422R Kensington Stockyard Precinct Works 300,000 300,000 285,927 14,073 19B1423R Property Services Renewa		•	·				
19B1364R Parking Meter Renewal 960,000 958,481 1,520 19B1367R Corporate Fleet Replacement 285,000 285,000 54,781 230,219 # 19B1368N Pedestrian Monitoring Program - Expansion of sensor network 100,000 100,000 90,168 9,832 19B1373N Cycle Infrastructure 2,500,000 2,500,000 2,005,924 494,076 # 19B1376N Exhibition Street Bike Lane 2,600,000 2,600,000 225,771 2,374,229 * # 19B1406R Parks Renewal Program 0 0 38,276 (38,276) 19B1409R Waterways Renewal Program 7,100,000 7,100,000 5,091,426 2,008,574 # 19B1410N Furniture and Equipment New Purchases 101,000 101,000 101,000 101,000 101,000 101,000 101,000 101,000 101,000 101,001 (1) 1981422R Kensington Stockyard Precinct Works 300,000 300,000 285,927 14,073 1981423R Property Services Renewal Works 1,600,000					•		
19B1367R Corporate Fleet Replacement 285,000 285,000 54,781 230,219 # 19B1368N Pedestrian Monitoring Program - Expansion of sensor network 100,000 100,000 90,168 9,832 19B1373N Cycle Infrastructure 2,500,000 2,500,000 2,005,924 494,076 # 19B1376N Exhibition Street Bike Lane 2,600,000 2,600,000 225,771 2,374,229 * # 19B1406R Parks Renewal Program 0 0 38,276 (38,276) 19B1409R Waterways Renewal Program 7,100,000 7,100,000 5,091,426 2,008,574 # 19B1410N Furniture and Equipment New Purchases 101,000 101,000 101,000 101,001 (1) 19B1428R Property Services DDA Works 300,000 300,000 285,927 14,073 19B1423R Property Services Renewal Works 175,000 175,000 10,438 164,562 19B1424R Property Services Sustainability Renewal Works 1,400,000 1,400,000 1,676,796 (276,796)<			,		•		
19B1368N Pedestrian Monitoring Program - Expansion of sensor network 100,000 100,000 90,168 9,832 19B1373N Cycle Infrastructure 2,500,000 2,500,000 2,005,924 494,076 # 19B1376N Exhibition Street Bike Lane 2,600,000 2,600,000 225,771 2,374,229 ** 19B1377N Birrarung Marr Public Safety Project 0 0 38,276 (38,276) 19B1406R Parks Renewal Program 7,100,000 7,100,000 5,091,426 2,008,574 # 19B1409R Waterways Renewal Program 377,000 377,000 349,727 27,273 19B1410N Furniture and Equipment New Purchases 101,000 101,000 101,001 (1) 19B1422R Kensington Stockyard Precinct Works 300,000 300,000 285,927 14,073 19B1423R Property Services Renewal Works 175,000 175,000 10,438 164,562 19B1424R Property Services Sustainability Renewal Works 1,400,000 1,400,000 1,676,796 (276,796) #		•	·		•		
19B1373N Cycle Infrastructure 2,500,000 2,500,000 2,005,924 494,076 # 19B1376N Exhibition Street Bike Lane 2,600,000 2,600,000 225,771 2,374,229 * # 19B1377N Birrarung Marr Public Safety Project 0 0 38,276 (38,276) 19B1406R Parks Renewal Program 7,100,000 7,100,000 5,091,426 2,008,574 # 19B1409R Waterways Renewal Program 377,000 377,000 349,727 27,273 19B1410N Furniture and Equipment New Purchases 101,000 101,000 101,001 (1) 19B1418R Property Services DDA Works 300,000 300,000 285,927 14,073 19B1422R Kensington Stockyard Precinct Works 175,000 175,000 10,438 164,562 19B1423R Property Services Renewal Works 6,000,000 6,000,000 8,859,570 (2,859,570) # 19B1428R Property Services Sustainability Renewal Works 1,400,000 1,400,000 1,676,796 (276,796) # 19B1429N Australia Wharf Fitout		·			•		ľ.
19B1376N Exhibition Street Bike Lane 2,600,000 2,600,000 225,771 2,374,229 * # 19B1377N Birrarung Marr Public Safety Project 0 0 38,276 (38,276) 19B1406R Parks Renewal Program 7,100,000 7,100,000 5,091,426 2,008,574 # 19B1409R Waterways Renewal Program 377,000 377,000 349,727 27,273 19B1410N Furniture and Equipment New Purchases 101,000 101,000 101,001 (1) 19B142R Property Services DDA Works 300,000 300,000 285,927 14,073 19B142R Kensington Stockyard Precinct Works 175,000 175,000 10,438 164,562 19B142R Property Services Renewal Works 6,000,000 6,000,000 8,859,570 (2,859,570) # 19B142B Property Services Sustainability Renewal Works 1,400,000 1,400,000 1,676,796 (276,796) # 19B1428R Property Services Accomodation Improvements and Renewal 126,400 126,400 126,400 0					•		#
19B1377N Birrarung Marr Public Safety Project 0 0 38,276 (38,276) 19B1406R Parks Renewal Program 7,100,000 7,100,000 5,091,426 2,008,574 # 19B1409R Waterways Renewal Program 377,000 377,000 349,727 27,273 19B1410N Furniture and Equipment New Purchases 101,000 101,000 101,001 (1) 19B142R Property Services DDA Works 300,000 300,000 285,927 14,073 19B142R Kensington Stockyard Precinct Works 175,000 175,000 10,438 164,562 19B1423R Property Services Renewal Works 6,000,000 6,000,000 8,859,570 (2,859,570) # 19B1425N Property Services Sustainability Renewal Works 1,400,000 1,400,000 1,676,796 (276,796) # 19B1428R Property Services Accomodation Improvements and Renewal 126,400 126,400 126,400 0 19B1429N Australia Wharf Fitout 500,000 500,000 2,281,506 (761,506) * # 19B1431R Me		•					
19B1406R Parks Renewal Program 7,100,000 7,100,000 5,091,426 2,008,574 # 19B1409R Waterways Renewal Program 377,000 377,000 349,727 27,273 19B1410N Furniture and Equipment New Purchases 101,000 101,000 101,001 (1) 19B1418R Property Services DDA Works 300,000 300,000 285,927 14,073 19B1422R Kensington Stockyard Precinct Works 175,000 175,000 10,438 164,562 19B1423R Property Services Renewal Works 6,000,000 6,000,000 8,859,570 (2,859,570) # 19B1425N Property Services Sustainability Renewal Works 1,400,000 1,400,000 1,676,796 (276,796) # 19B1428R Property Services Accomodation Improvements and Renewal 126,400 126,400 0 19B1429N Australia Wharf Fitout 500,000 500,000 24,168 475,832 # 19B1431R Melbourne Town Hall Priority Projects 1,520,000 1,520,000 2,281,506 (761,506) *					•		
19B1409R Waterways Renewal Program 377,000 377,000 349,727 27,273 19B1410N Furniture and Equipment New Purchases 101,000 100,000 285,927 14,073 102,000 101,000							
19B1410N Furniture and Equipment New Purchases 101,000 101,000 101,000 101,000 (1) 19B1418R Property Services DDA Works 300,000 300,000 285,927 14,073 19B1422R Kensington Stockyard Precinct Works 175,000 175,000 10,438 164,562 19B1423R Property Services Renewal Works 6,000,000 6,000,000 8,859,570 (2,859,570) # 19B1424R Property Services Sustainability Renewal Works 1,400,000 1,400,000 1,676,796 (276,796) # 19B1428R Property Services Accomodation Improvements and Renewal 126,400 126,400 0 19B1429N Australia Wharf Fitout 500,000 500,000 24,168 475,832 # 19B1431R Melbourne Town Hall Priority Projects 1,520,000 1,520,000 2,281,506 (761,506) *		•					
19B1418R Property Services DDA Works 300,000 300,000 285,927 14,073 19B1422R Kensington Stockyard Precinct Works 175,000 175,000 10,438 164,562 19B1423R Property Services Renewal Works 6,000,000 6,000,000 8,859,570 (2,859,570) # 19B1424R Property Services Sustainability Renewal Works 1,400,000 1,400,000 1,676,796 (276,796) # 19B1425N Property Services Sustainability New Works 410,800 410,800 154,851 255,949 * 19B1428R Property Services Accomodation Improvements and Renewal 126,400 126,400 0 19B1429N Australia Wharf Fitout 500,000 500,000 24,168 475,832 # 19B1431R Melbourne Town Hall Priority Projects 1,520,000 1,520,000 2,281,506 (761,506) *			·		·		
19B1422R Kensington Stockyard Precinct Works 175,000 175,000 10,438 164,562 19B1423R Property Services Renewal Works 6,000,000 6,000,000 8,859,570 (2,859,570) # 19B1424R Property Services Sustainability Renewal Works 1,400,000 1,400,000 1,676,796 (276,796) # 19B1425N Property Services Sustainability New Works 410,800 410,800 154,851 255,949 * 19B1428R Property Services Accomodation Improvements and Renewal 126,400 126,400 0 19B1429N Australia Wharf Fitout 500,000 500,000 24,168 475,832 # 19B1431R Melbourne Town Hall Priority Projects 1,520,000 1,520,000 2,281,506 (761,506) *		• •	·				
19B1423R Property Services Renewal Works 6,000,000 6,000,000 8,859,570 (2,859,570) # 19B1424R Property Services Sustainability Renewal Works 1,400,000 1,400,000 1,676,796 (276,796) # 19B1425N Property Services Sustainability New Works 410,800 410,800 154,851 255,949 * 19B1428R Property Services Accomodation Improvements and Renewal 126,400 126,400 126,400 0 19B1429N Australia Wharf Fitout 500,000 500,000 24,168 475,832 # 19B1431R Melbourne Town Hall Priority Projects 1,520,000 1,520,000 2,281,506 (761,506) *		• •	·				
19B1424R Property Services Sustainability Renewal Works 1,400,000 1,400,000 1,676,796 (276,796) # 19B1425N Property Services Sustainability New Works 410,800 410,800 154,851 255,949 * # 19B1428R Property Services Accomodation Improvements and Renewal 126,400 126,400 126,400 0 19B1429N Australia Wharf Fitout 500,000 500,000 24,168 475,832 # 19B1431R Melbourne Town Hall Priority Projects 1,520,000 1,520,000 2,281,506 (761,506) * #							
19B1425N Property Services Sustainability New Works 410,800 410,800 154,851 255,949 * # 19B1428R Property Services Accomodation Improvements and Renewal 126,400 126,400 126,400 0 19B1429N Australia Wharf Fitout 500,000 500,000 24,168 475,832 # 19B1431R Melbourne Town Hall Priority Projects 1,520,000 1,520,000 2,281,506 (761,506) * #						,	
19B1428R Property Services Accomodation Improvements and Renewal 126,400 126,400 0 19B1429N Australia Wharf Fitout 500,000 500,000 24,168 475,832 # 19B1431R Melbourne Town Hall Priority Projects 1,520,000 1,520,000 2,281,506 (761,506) * #							
19B1429N Australia Wharf Fitout 500,000 500,000 24,168 475,832 # 19B1431R Melbourne Town Hall Priority Projects 1,520,000 1,520,000 2,281,506 (761,506) * #							#
19B1431R Melbourne Town Hall Priority Projects 1,520,000 1,520,000 2,281,506 (761,506) * #		·			•		,,,
40D0004N Flinders Oftend Dedectries Occupated Circuit		· · · · · · · · · · · · · · · · · · ·					
19B2301N Flinders Street Pedestrian Operated Signals 0 0 0 *	19B2301N	Filliders Street Pedestrian Operated Signals	0	0	0	0	r i



		Annual	YTD	YTD	Variance	
Project No.		Budget	Budget	Actual	Fav/(Unfav)	
19B2508N	Spring Street Public Space at Princess Theatre	150,000	150,000	90,045	59,955	
19B2601N	Elizabeth Street Streetscape Improvements	2,100,000	2,100,000	485,471	1,614,529	* #
19B3101R	City Road Master Plan	500,000	500,000	132,948	367,052	* #
19B3105N	Spencer Street Master Plan West Melbourne	300,000	300,000	22,700		#
19B3106N	Our HOOD City of Melbourne Heritage Database	250,000	250,000	20,139		#
19B3315R	Climate Adaptation Urban Landscapes Renewal Works	900,000	900,000	520,000		* #
19B3323N	Southbank Promenade Stage 1	5,100,000	5,100,000	232,531	4,867,469	* #
19B3328N	Seafarers Rest Park	1,000,000	1,000,000	47,859	952,141	
19B3331N	Market Street Open Space	3,430,000	3,430,000	194,282		#
19B3336N	Fawkner Park Pasley Street North Entrance Improvement Works	1,200,000	1,200,000	60,224	1,139,776	* #
19B3340N	JJ Holland Park Playground	1,647,645	1,647,645	165,370	1,482,275	
19B3343N	Construct Emergency Services Victoria Memorial	2,000,000	2,000,000	0	2,000,000	
19B3345R	Parks Tree Planting and Replacement Program	1,870,000	1,870,000	2,187,020	(317,020)	
19B3350R	Median and Tree Plot Renewals	150,000	150,000	192,693	(42,693)	
19B3353R	Create habitat to increase nature in the city	100,000	100,000	112,830	(12,830)	
19B3413R	Melbourne City DNA Fitout and Service Delivery	900,000	900,000	431,429	468,571	* #
19B3415N	GIS Platform and System upgrade	200,000	200,000	138,523	61,477	*
19B3417N	Melbourne Knowledge Week Hub	100,000	100,000	52,400	47,600	
19B3418R	Melbourne Innovation District (MID) Urban Digital Infrastruc	600,000	600,000	322,353	277,647	#
19B4109R	Meat Market piano replacement	75,000	75,000	69,477	5,523	"
19B4114R	Design Scope ArtPlay Kitchen	20,000	20,000	7,813	12,187	
19B4117R	Arts House staged replacement lighting and audio	40,000	40,000	38,644	1,356	
19B4120N	River Studios Unit 4 - fit out	0	40,000	33,060	(33,060)	*
19B4302N	Smoke Free Areas Initiative	50,000	50,000	20,885	29,115	
19B4414R	Library Collection Renewal	1,400,000	1,400,000	1,500,419	(100,419)	
19B4418N	Synthetic Sports Field Installation (Princes Park)	50,000	50,000	14,616	35,384	
19B4421R	Riverslide Skatepark and JJ Holland Park Skatepark redevelop	125,000	125,000	78,495	46,505	
19B4422N	North Melbourne Comunity Centre Redevelopment	50,000	50,000	23,834	26,166	
19B4423N	Community Sports Pavilion Upgrade (Fawkner Park North)	750,000	750,000	790,000	(40,000)	*
19B4425R	Princes Hill Tennis Club Courts Renewal	360,000	360,000	25,860	334,140	
19B4428R	Melbourne City Baths and North Melbourne Recreation Centre S	105,000	105,000	6,248	98,752	11
19B4429N	Outdoor Fitness Equipment Installation	210,000	210,000	4,007	205,993	#
19B4430N	Public Toilet Installation	400,000	400,000	14,919	385,081	
19B4437N	Library Joinery	100,000	100,000	84,754	15,246	π
19B4440N	Community Sporting Pavilion Design Works	800,000	800,000	269,554	530,446	* #
19B4441N	North Park Tennis Club	50,000	50,000	41,214	8,786	π
19B4507R	Children Centre - Equipment maintenance and renewal	30,000	30,000	80,422	(50,422)	
19B5101N	Events Marketing – portable digital screens	25,000	25,000	25,000	0	
19B5101R	River Lights Upgrade – Alexandra Gardens / Birrarung Marr	100,000	100,000	153,900	(53,900)	*
19B5105N	Christmas Decorations NEW	860,000	860,000	756,307	103,693	
19B5105N	Christmas Decorations - Renewal	300,000	300,000	191,715	103,093	
19B5100K	Moomba Festival - Parade Floats	300,000	300,000	299,020	980	
19B5107N 19B5109R	Moomba Festival - Parade Assets Renewal	100,000	100,000	97,924	2,076	
19B5109K	Events Marketing Fence Scrim	100,000	00,000	4,780	(4,780)	*
19B5110N	Melbourne Fashion Week Benches	0	0	7,366	(7,366)	
19B5111N 19B5204N	Wayfinding signage program – Extending signs to priority are	182,672	182,672	112,370	70,300	
19B5204N 19B5205N	Chinatown Precinct Catenary Lanterns	115,000	115,000	353,411	(238,411)	* #
19B5205N 19B5206R	•				73,147	#
	Melbourne Visitor Booth Upgrade	196,250	196,250	123,103	,	*
19B5207N	Lygon Street Median Lighting	0	0	70,100	(70,100)	
	TOTAL CAPITAL PROJECTS	192,510,758	192,510,758	123,519,425	68,991,333	
	TOTAL MAINTENANCE AND CAPITAL PROJECTS	205,388,055	205,388,055	138,381,243	67,006,812	
	TO THE MAINTENANCE AND CAPITAL PROJECTS	200,000,000	200,000,000	130,301,243	07,000,012	



2019-20 Council Works Program
Fourth Quarter - Schedule of Program Variances
Projects >\$200,000 variance to budget

Attachment 5 Agenda item 6.6 Council 25 August 2020

Project No.	Project Name	Annual Budget	Revised Budget	YTD Budget	YTD Actual	Variance Under/(Over)
18B1414N	Waterways Operations Precinct Change request submitted DM# 13107111 in January and not granted. Advice was to seek funds from alternative sources.	242,190	242,190	242,190	500	241,690
18B3362N	Victoria Emergency Services Memorial in Treasury Gardens Victorian Emergency Services Memorial is an external funded project by CFA. Surplus contaminated material was removed from site at an additional cost of \$223,000 above the project budget. Additional amount was paid by CFA, however incorrectly recorded in the financial system as an expense rather than income. The error has, since then, been corrected. There should be no variance.	1,304,261	1,511,694	1,304,261	1,694,642	(390,381)
19B1429N	Australia Wharf Fitout Project placed on hold as budget has been directed elsewhere due to COVID-19 pandemic.	500,000	500,000	500,000	24,168	475,832
19B3343N	Construct Emergency Services Victoria Memorial This project is a duplication of 18B3362N Victoria Emergency Services Memorial in Treasury Gardens. The budget has been revised to zero per the Monthly Capital Works Forum and approved by ELT.	2,000,000	0	2,000,000	0	2,000,000
16B4504N	Lady Huntingfield Child Care Centre - Upgrade Contractor's monthly progress claims from April to June 2020 were less than forecasted due to construction delays as reported in the April and May monthly reports. The FY19/20 budget was revised to \$8,382,100 following a change request (DM#13465414).	9,270,000	8,800,000	9,270,000	7,613,342	1,656,658
17B1404N	KENSINGTON COMMUNITY RECREATION CENTRE REDEVELOPMENT Project was placed on hold from March to May 2020. Consultant fees forecasted for design development and contract documentation phase was not expended as procurement strategy was changed to a D&C contract.	1,251,956	1,251,956	1,251,956	348,313	903,643



2019-20 Council Works Program
Fourth Quarter - Schedule of Program Variances
Projects >\$200,000 variance to budget

Attachment 5 Agenda item 6.6 Council 25 August 2020

Project No.	Project Name	Annual Budget	Revised Budget	YTD Budget	YTD Actual	Variance Under/(Over)
19B1376N	Exhibition Street Bike Lane Delays with DoT approvals. Scope change investigation to adopt Urban Forest Canopy Uplift Strategy options. Delays with understanding interface with COVID/Climate EmergencyBike Lanes Program.	2,600,000	225,000	2,600,000	225,771	2,374,229
19B1406R	Parks Renewal Program Identified savings to support COVID19 by postponing or delaying projects into the future. Several projects delayed by wet weather and third party issues. Carry forward requested to complete \$1,070,000 of works already committed.	7,100,000	7,100,000	7,100,000	5,091,426	2,008,574
19B1336R	Drains renewal Capital works panel has approved overspending the Budget by \$900,000. Revised budget is \$2.6Million. The planned works have been completed ahead of the schedule.	1,700,000	1,700,000	1,700,000	2,600,000	(900,000)
19B1343R	Roadway Renewal Capital works panel has approved overspending the Budget by \$2,030,455. Revised budget is \$6,530,455. The planned works were completed ahead of the schedule.	4,500,000	4,500,000	4,500,000	6,535,145	(2,035,145)
19B1344R	Footpath Renewal Capital works panel has approved overspending the Budget by \$200,000. Revised budget is \$4,700,000. The planned works were completed ahead of the schedule.	4,500,000	4,500,000	4,500,000	4,786,435	(286,435)
19B1352N	Major Streetscape Improvements Proposed Hardware Lane Streetscape improvement works which were scheduled to tender in November 2019 has been put on hold due to potential disruption to the traders and investigate other renewal options. Remaining works have been deferred to 2020/21FY. Also Frankling St streetscape design was not completed and to be done in 2020/21. Exhibition St Footpath upgrade works — Detailed design has been completed. Construction works to be done in conjunction with separated bicycle lane works in 20/21 financial year. Unspent budget has not been carried forward to 20/21FY	3,275,000	1,600,000	3,275,000	1,054,978	2,220,022



Project No.	Project Name	Annual Budget	Revised Budget	YTD Budget	YTD Actual	Variance
						Under/(Over)
19B1355N	Pump Station Upgrade - Stubbs Street Revised scope of works was only to do Service relocation works this FY. Balance (civil works) has been deferred until funding is available as requested by the Capital Works Panel. Unspent budget has not been carried forward to 20/21FY.	2,000,000	460,000	2,000,000	478,850	1,521,150
18B0303N	New Business Initiatives Remainder of funding has been allocated to the Source to Contract project in the second half of the financial year - expenditure of funds has been delayed but still required to complete project in Q1 20/21.	1,401,505	1,401,505	1,401,505	1,041,270	360,235
19B0302N	Tech Mod – New Some of the initiatives allocated under this budget did not progress as quickly as planned. Funding will be carried forward to complete ongoing projects and fund new initiatives at the direction of the Org Strategy ELT Sub Committee.	9,515,000	9,515,000	9,515,000	7,469,720	2,045,280
19B0304M	IT Maintenance A review of capital expenditure in 19B0302N and 19B0303N identified work that could not be capitalised. The value of these works was transferred to this project to be written off in 2019/20.	1,000,000	1,000,000	1,000,000	1,346,050	(346,050)
18B1346R	Victorian Grants Commission - Local Road Funding This is carry forward funds for grant received in 20/18/19, Funding gets transferred to the 2019/20 budget.	370,535	0	370,535	0	370,535
18B3410N	Melbourne Innovation District (MID) Urban Realm The revised MID cap ex budget we were working to pre-Covid was \$200k, which was agreed at a Capital Works Governance Forum in February 2020. Following requests to stop all non-essential or non-committed capex projects due to Covid budget restrictions, the Test Sites and Wayfinding projects were put on hold and no futher capex funding was spenti in 19/20.Test sites project will be progressed in 20/21 but the wayfinding project will not continue through this project.	600,000	200,000	600,000	(125,180)	725,180



Project No.	Project Name	Annual Budget	Revised Budget	YTD Budget	YTD Actual	Variance Under/(Over)
19B3413R	Melbourne City DNA Fitout and Service Delivery Approval has been given by ELT on 4 December 2019 to reduce the capital funding by \$150,000 as this relates to operational expenditure. The following funds have been carried forward into 2020/21: 3D Model - \$29,700 - to complete Milestones 3 and 4. Aerial photos delayed due to smoke haze and COVID-19. City DNA - \$260,000 - City DNA Participation Fitout and Service Delivery - Capital funds unspent due to COVID-19 project delays.	900,000	750,000	900,000	431,429	468,571
19B3345R	Parks Tree Planting and Replacement Program The reason for the overspend is as follows: • \$104,816.07 of expenditure was to cover the costs for two palm relocations for Rail Projects Victroia, these were unplanned works which were organised by the State Infrastructure team. We will be reimbursed for these cost but do not have a date of when these funds will be transferred. • Mulching works have been completed which are normally covered by other budgets.But were covered by the tree planiting program to meet our planting numbers.	1,870,000	1,870,000	1,870,000	2,187,020	(317,020)
14G1301N	Queen Victoria Market Precinct Renewal Program (QVMPR) Overspent is due to a payment of Munro Site Public Open Space Levy of \$6.35m. This payment was required earlier this year to facilitate a subdivision permit which is critical for the timely delivery of the Munro city's newest Community Hub and market car parking, which is on schedule for completion by mid-2021. The variance in FY2019/20 is a timing issue only as this cost is already included in the overall QVMPR program budget.	15,000,000	10,000,000	15,000,000	16,216,988	(1,216,988)



Project No.	Project Name	Annual Budget	Revised Budget	YTD Budget	YTD Actual	Variance
16B3333N	LINCOLN SQUARE PARK EXPANSION	4,774,342	4,774,342	4,774,342	2,736,342	Under/(Over) 2,038,000
	First stage of this project Lincoln Square Park Expansion Project was completed and handed over to Parks and City Greening team in December 2019. Second stage Lincoln Square Playspace was place on hold by Council due to Covid 19 and currently awaiting management to sign off on Letter of Acceptance to award the contract. Works will commence onsite after three months due to the long lead time of 30 weeks to secure play equipment from overseas.					
17B3303N	Fawkner Park Master Plan implementation This project is completed and was handed over to the Parks and City Greening last financial year.	653,054	653,054	653,054	410,000	243,054
17B3334N	North Bank Open Space & Public Realm Projects Early Works (demolition) works was completed in June 2020. Tendering for this project will be advertised mid August follwoed by construction due to commence onsite October/November 2020.	2,003,332	2,003,332	2,003,332	395,375	1,607,957
19B3336N	Fawkner Park Pasley Street North Entrance Improvement Works This project was put on hold as permit application submitted to Heritage Victoria was refused and therefore Council lodged an appeal to Heritage Council and currently awaiting a hearing. The hearing was planned for March 18; however it was postponed	1,200,000	359,400	1,200,000	60,224	1,139,776
19B3340N	JJ Holland Park Playground This project was place on hold by Council due to Covid 19 and currently awaiting management to sign off on the evaluation report and Letter of Acceptance to award the contract. Works will commence onsite after three months due to the long lead time of 30 weeks to secure play equipment from overseas.	1,647,645	1,647,645	1,647,645	165,370	1,482,275
19B3315R	Climate Adaptation Urban Landscapes Renewal Works Due to Covid 19 Council revised the budget down to \$520,000. Further budget was allocated to the Bike Lane project where tree pit construction was undetaken for Balston Street, \$150.000. Remaining budget was allocated to design of multople Climate Adaptation Renewal streeetscapes.	900,000	520,000	900,000	520,000	380,000



Project No.	Project Name	Annual Budget	Revised Budget	YTD Budget	YTD Actual	Variance Under/(Over)
18B3360N	Green our City Strategic Action Plan - Regulatory changes to Development of the evidence base for Amendment C376 did not create assets. Write off of non-capital costs of \$270,626	65,523	65,523	65,523	(208,288)	273,811
18B1201N	New OCS Equipment Delays in the tender process resulted in the request for a carry forward to this FY.	373,340	373,340	373,340	59,417	313,923
19B1423R	Property Services Renewal Works Original annual budget well exceeded and a project adjustment was put forward back in April. Works at City Baths exceeded original scope, as well as Multi-cultural hall and some COVID 19 expenses.	6,000,000	6,000,000	6,000,000	8,859,570	(2,859,570)
18B4506N	Munro Community Hub The under spend is due to the construction not commencing as the base building works by PDG Developments Pty Ltd will not be complete until mid 2021. The design has been completed to 95% ready for tender, currently administering the contract to place the project on hold due to COVID-19.	1,996,714	1,996,714	1,996,714	210,013	1,786,702
13G8103N	Living Victoria Fund Spend to date has been predominantly on internal design fees, however this appears to be cancelled out by and accrual from the previous financial year, resulting in a \$0 YD Actual value. The remaining funding has been carried forward to the current financial year.	835,182	835,182	835,182	(28,475)	863,657
14G8111N	Southbank Boulevard Upgrading Majority of variance is due to original phasing of spend incorporating a change request to hand back \$6M earlier in the financial year. In addition to this, the award of the contract for the next stage of works has experienced delays, resulting in a lower than projected spend to date, combined with a capital grant related to expenditure for construction of third party assets.	18,726,502	10,447,757	18,726,502	2,799,098	15,927,404



Project No.	Project Name	Annual Budget	Revised Budget	YTD Budget	YTD Actual	Variance Under/(Over)
19B1432M	Capital Grant - Southbank BLVD Project 14G8111N Capital grant related to expenditure for assets constructed and handed over to third parties. This is offset by a reduction in the budget for 14G8111N Southbank Boulevard Upgrading.	0	1,565,881	0	1,565,881	(1,565,881)
19B3105N	Spencer Street Master Plan West Melbourne Underspend is due to delays with third party negotiations related to the Westgate tunnel proejct, and transport amentity program funding.	300,000	300,000	300,000	22,700	277,300
18B2004N	Town Hall Buildings Restoration and Refurbishment Underspend due to delay awarding construction contract for the Reimagining Ground Floor project. Majority of the contract sum (~\$2M+) will be carry forward for 2020-21.	4,202,300	4,257,620	4,202,300	2,770,585	1,431,715
19B4440N	Community Sporting Pavilion Design Works Project has had a change of scope of work for design only. Revised Budget is \$260,000.	800,000	530,000	800,000	269,554	530,446
18B2005N	Bourke Street Precinct Redevelopment 2019-20 scope of work on hold due to office accommodation EOI process. Total expenditure will be in vicinity of \$600K. Underspend will be addressed as part of COVID- 19 project rephasing.	1,893,029	909,848	1,893,029	701,547	1,191,482
19B1367R	Corporate Fleet Replacement This budget is for the replacement of the remaining four vehicles and has been places on hold. This budget has been carried forward until CoM is in a better financial situation or one of the vehicles requires urgent replacement.	285,000	285,000	285,000	54,781	230,219
18B4419N	Sporting Pavilion Food Handling Regulation Improvements Project nominated as a project suitable to stop so project funds could be diverted to Covid-19 relataed projects. Project funds returned via Change request.	450,000	450,000	450,000	83,503	366,497



Project No.	Project Name	Annual Budget	Revised Budget	YTD Budget	YTD Actual	Variance Under/(Over)
19B4430N	Public Toilet Installation Project nominated as a project suitable to stop so project funds could be diverted to Covid-19 relataed projects. Project funds returned via Change request.	400,000	400,000	400,000	14,919	385,081
19B4429N	Outdoor Fitness Equipment Installation Outdoor Fitness Equipment has been carried forward for this FY delivery. Director Recreation and Waterways is requesting feasibility report done for older adults use.	210,000	210,000	210,000	4,007	205,993
18B1369N	Melbourne CBD Protective Security Works Program Project has been delayed due to a series of clashes with Southbank Boulevard, Southbank Promenade and Federation Square.	27,368,692	14,289,889	27,368,692	11,726,819	15,641,873
19B1414M	Property Services Annual Minor Works Program The overrun can be attributed to extra costs for Covid 19 related charges(bio cleans etc)	900,000	900,000	900,000	1,155,001	(255,001)
19B1424R	Property Services Sustainability Renewal Works Works on CH2 lighiting exceeded original budget.	1,400,000	1,400,000	1,400,000	1,676,796	(276,796)
19B1425N	Property Services Sustainability New Works Project budget was reduced due to overall budget reductions	410,800	117,428	410,800	154,851	255,949
19B3418R	Melbourne Innovation District (MID) Urban Digital Infrastructure Delays to getting University Melbourne pilot underway in Argyle Square Smart Park due to uncertainty of field research being able to be carried out due to COVID Market uncertainty around availability of 5G hardware required to carry out pilot, delayed the pilot commencing in FY19-20 Delays in software availability for MobilEye8 pilot to be scoped and commenced in FY19-20 Cancellation of Melbourne Knowledge Week 2020 due to COVID impacted the delivery of a pilot with Kathleen Symes Library to test 5G hardware	600,000	600,000	600,000	322,353	277,647



Project No.	Project Name	Annual Budget	Revised Budget	YTD Budget	YTD Actual	Variance Under/(Over)
19B3323N	Southbank Promenade Stage 1 Project has been on hold since March 2020. \$4.6 million was returned during 19/20 FY through formal change request process. \$267k was approved as carry forward to cover the Dervish sculpture relocation and some consultant activity to finalise tender documentation.	5,100,000	500,000	5,100,000	232,531	4,867,469
16B3318N	Greening Melbourne Implementation Plan Write off of non-capital costs relating to Green Your Laneway, Green Our City Strategic Action Plan and green roof research and communications	25,000	25,000	25,000	(301,950)	326,950
19B1354N	Road Safety Program The Alexandra Avenue one-way bike path (\$500,000) project requires a Heritage Permit, which has caused delays and this project will not this financial year. Also, construction of Kavanagh St separated bike lanes (\$500,000 project) has been delayed, but will start in April/May 2020. The March 2020 monthly report advised that it is estimated that this \$2.5 million budget will be under-spent by approximately \$400,000 this financial year. It is recommended that any un-spent funds be carried forward to 2020/21 to allow for the delayed construction of the Alexandra Avenue one-way bike path, which is a critical project because it is the last part of a new on-road bike route which aims to take commuter cyclists off the heavily pedestrianised Southbank Promenade.		270,000	270,000	477,363	(207,363)



Project No.	Project Name	Annual Budget	Revised Budget	YTD Budget	YTD Actual	Variance Under/(Over)
19B1373N	North and West Melbourne 40km/h speed limits on local streets was not delivered in 2019/20 as DoT approval has not been received. This project will be done in 2020/21. Alternate contingency projects which improved pedestrian safety were delivered. 1) Queensberry St, at roundabouts of Leveson & Howard Streets – Road humps near existing zebra crossings to improve safety; and (2) Clarendon St/Hotham St, East Melbourne – Kerb extensions and refuge islands to improve safety of pedestrian crossings to/from Fitzroy Gardens pathways. 40km/h speed limit signs in Yarra's Edge and Parkville Gardens was completed. McCracken St kerb extensions near Kensington Primary School were constructed. Internal works to progress design on East Melbourne 40km/h speed limit (to be installed in 2021/22) have commenced and DoT has provided in-principle approval. This total project budget will be exceeded by approximately \$207,000, but the Traffic Signal Installations budget will be under-spent by approximately \$115,000.	2,500,000	2,500,000	2,500,000	2,005,924	494,076
19B3106N	Our HOOD City of Melbourne Heritage Database Underspend due to scope clarification. The surplus has been carried forward into 2020/21.	250,000	250,000	250,000	20,139	229,861
18B3106R	City Road Master Plan Suplus funds. Assets transferred to Department of Transport.	436,748	436,748	436,748	31,282	405,466
19B3101R	City Road Master Plan Unspent funding received from Department of Environment, Land, Water and Planning \$313,450. Kings Way Under croft park \$137,605 and Pedestrian crossing at Boyd Park and Kings Way \$175,845. Delay in awarding Dog Park Tender - \$627,000.	500,000	1,073,090	500,000	132,948	367,052



Project No.	Project Name	Annual Budget	Revised Budget	YTD Budget	YTD Actual	Variance Under/(Over)
19B3328N	Seafarers Rest Park Wharf remediation design has not been progressed by the developer as originally planned, Developer has confirmed Council will not be invoiced in 19/20. Project budget including Councils contribution towards remediation will be carried forward to 20/21 (\$750,000 has been identified and committed to as City of Melbourne's	1,000,000	1,000,000	1,000,000	47,859	952,141
	contribution towards the remediation works for the underlying structure the park will be built on.) Future 'change request' will be submitted in first quarter of 20/21 once MOU has been established with developer. Community engagement Stage 2 commenced later than originally planned. The remaining \$205,356 will be carried forward to 20/21 and be utilised for Project Management and Design review fees, community and stakeholder consultation and consultant costs.					
19B2601N	Elizabeth Street Streetscape Improvements Works delayed to Planning and Authority Approvals.	2,100,000	1,800,000	2,100,000	485,471	1,614,529
19B3331N	Market Street Open Space Project is primarily delivered by Cbus/Multiplex. Works delayed by development façade rectification; which in turn delayed Park and roadwosks,	3,430,000	3,430,000	3,430,000	194,282	3,235,718
19B4425R	Princes Hill Tennis Club Courts Renewal Project delay due to Stakeholder indecision . Initial quote/estimates indicated scope was over Budget . Scope to be altered.	360,000	360,000	360,000	25,860	334,140
19B5205N	Chinatown Precinct Catenary Lanterns Budget has been increased from \$115k to \$355k to improve the presentation of Chinatown during the New Year Celebrations.	115,000	355,000	115,000	353,411	(238,411)



Project No.	Project Name	Annual Budget	Revised Budget	YTD Budget	YTD Actual	Variance Under/(Over)
19B1330M	Street Lighting Upgrade Overspend due to the upgrade of existing Chinatown Catenary Lighting system for the installation of new Chinatown Lanterns. This has been approved by ELT as part of the change request process.	700,000	950,000	700,000	967,517	(267,517)
17B1401N	City Baths Master Planning Prior year costs written off to operating expenditure.	0	0	0	(205,150)	205,150
19B1431R	Melbourne Town Hall Priority Projects Project encountered number of latent conditions, Swanston room works has resulted in increased spend. Change request for the project was approved.	1,520,000	4,220,000	1,520,000	2,281,506	(761,506)
	Total	167,602,650	130,189,138	167,602,650	102,271,802	65,330,849



Recommended Carry Forward of Capital Funds into 2020-21

Project No.	Project Name	Carry Forward	Justification for Carry Forward
19B3331N	Market Street Open Space	3,235,718	Access to site
18B2004N	Town Hall Buildings Restoration and Refurbishment	1,487,035	Access to site
19B5204N	Wayfinding signage program – Extending signs to priority are	10,000	Access to site
19B4425R	Princes Hill Tennis Club Courts Renewal	334,140	Community feedback
19B1422R	Kensington Stockyard Precinct Works	146,562	External advance contribution - without Performance Obligations
19B1341R	Victorian Grants Commission - Local Road Funding	383,024	External advance contribution - without Performance Obligations
18B4507N	Carlton Central Learning Precinct – ELC and Family Services	43,962	Latent conditions
19B0302N	Tech Mod – New	2,045,280	Latent conditions
16B3320N	AMCOR Water Pipeline	83,783	Other
19B5106R	Christmas Decorations - Renewal	100,000	Other
19B5105N	Christmas Decorations NEW	100,000	Other
19B4440N	Community Sporting Pavilion Design Works	260,446	Other
19B1367R	Corporate Fleet Replacement	230,219	Other
17B3303N	Fawkner Park Master Plan implementation	20,000	Other
19B3336N	Fawkner Park Pasley Street North Entrance Improvement Works	50,000	Other
19B3340N	JJ Holland Park Playground	1,482,275	Other
17B1404N	KENSINGTON COMMUNITY RECREATION CENTRE REDEVELOPMENT	500,000	Other
16B4504N	Lady Huntingfield Child Care Centre - Upgrade	778,800	Other
16B3333N	Lincoln Square (Landscape Concept Plan)	2,038,000	Other
19B3413R	Melbourne City DNA Fitout and Service Delivery	289,700	Other
18B3411N	Melbourne Innovation District (MID) Test Sites	7,268	Other
19B3418R	Melbourne Innovation District (MID) Urban Digital Infrastruc	71,363	Other
19B3417N	Melbourne Knowledge Week Hub	47,600	Other
18B0303N	New Business Initiatives	292,790	Other
19B1406R	Parks Renewal Program	1,070,046	Other
19B4430N	Public Toilet Installation	385,081	Other
18B3407N	Redevelop the Census of Land Use and Employment system (Smar	40,000	Other
19B4120N	River Studios Unit 4 - fit out	71,940	Other
18B4419N	Sporting Pavilion Food Handling Regulation Improvements	366,497	Other
19B2508N	Spring Street Public Space at Princess Theatre	59,955	Other
18B4118R	Creative Spaces Website Redevelopment	48,400	Project resourcing
19B0201N	Source to Pay Project Phase 2	72,898	Project resourcing

Project No.	Page 48 of 48 Project Name	Carry Forward	Justification for Carry Forward
13G8103N	Living Victoria Fund	375,039	Scope clarification required
19B1431R	Melbourne Town Hall Priority Projects		Scope clarification required
18B4506N	Munro Community Hub	100,000	Scope clarification required
19B3106N	Our HOOD City of Melbourne Heritage Database	229,861	Scope clarification required
19B2601N	Elizabeth Street Streetscape Improvements	1,155,000	Statutory permit/approval
17B3334N	North Bank Open Space & Public Realm Projects	1,607,957	Statutory permit/approval
19B4429N	Outdoor Fitness Equipment Installation	20,000	Statutory permit/approval
19B3323N	Southbank Promenade Stage 1	267,469	Statutory permit/approval
19B3101R	City Road Master Plan	940,142	Tender delays
18B1201N	New OCS Equipment	313,923	Tender delays
19B2301N	Flinders Street Pedestrian Operated Signals	125,000	Third party negotiations
19B3328N	Seafarers Rest Park	952,141	Third party negotiations
19B3105N	Spencer Street Master Plan West Melbourne	50,000	Third party negotiations
	Total Carry Forward into 2020-21	23,189,314	