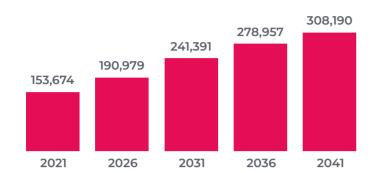
# TY OF MELBOURNE FORECASTS 2021-2041

Forecasts provide an informed guide to what may occur in the future. They help us to answer questions around our population and employment such as how many people may live within the city or how many jobs may be within the city, and where these may by located. Having a reasonably confident understanding of the expected level of growth is essential to allocating sufficient resources and services to support our fast-growing city.

### **POPULATION**

By 2041 the population in the City of Melbourne is expected to double, reaching over 308,000 residents.

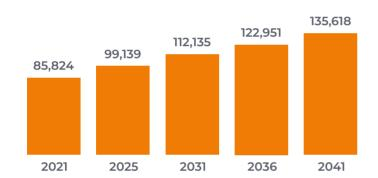


|                   | 2021    | 2041    | GROWTH |
|-------------------|---------|---------|--------|
| Residents         | 153,674 | 308,190 | 101%   |
| Median age        | 28 yrs  | 34 yrs  | +6 yrs |
| Under 35<br>years | 105,641 | 164,084 | +55%   |
| 35 years and over | 48,033  | 144,106 | +200%  |



### **HOUSEHOLDS**

By 2041 the number of households in the City of Melbourne is expected to increase by 58%, reaching almost 136,000 households.

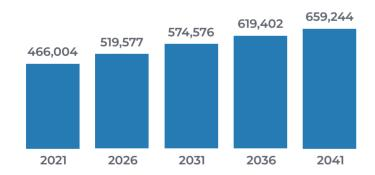


|                      | 2021        | 2041        | GROWTH       |
|----------------------|-------------|-------------|--------------|
| Households           | 85,824      | 135,618     | +58%         |
| Avg. size            | 1.8 persons | 2.3 persons | +0.5 persons |
| Total<br>dwellings   | 99,232      | 141,290     | +42%         |
| Unoccupied dwellings | 13,408      | 5,672       | -58%         |



### **JOBS**

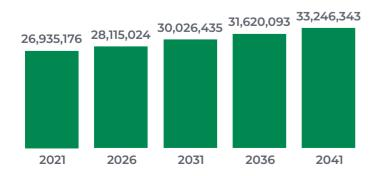
By 2041 the number of jobs in the City of Melbourne is expected to increase by 41%, reaching over 659,000 jobs.



|                      | 2021    | 2041    | GROWTH |
|----------------------|---------|---------|--------|
| Jobs                 | 466,004 | 659,244 | +41%   |
| Business<br>services | 80,614  | 128,834 | +60%   |
| Health care & social | 44,324  | 76,440  | +72%   |
| Education & training | 25,314  | 45,905  | +81%   |

### **FLOORSPACE (SQM)**

By 2041 floorspace in the City of Melbourne is expected to increase by 23%, reaching over 33,000,000 sqm.

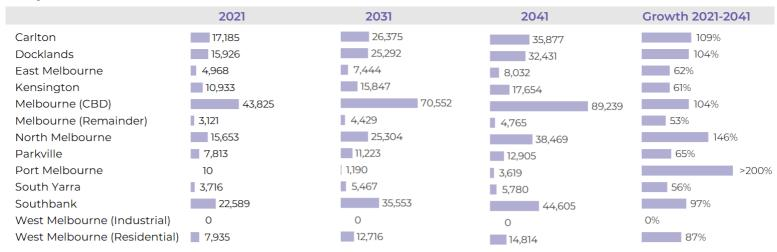


| El                  | 2021       | 2041       | GROWTH |
|---------------------|------------|------------|--------|
| Floorspace<br>(sqm) | 26,935,176 | 33,246,343 | +23%   |
| Residential         | 8,569,457  | 11,286,686 | +32%   |
| Office              | 5,596,594  | 5,996,658  | +7%    |
| Industrial          | 4,419,577  | 3,743,943  | -15%   |

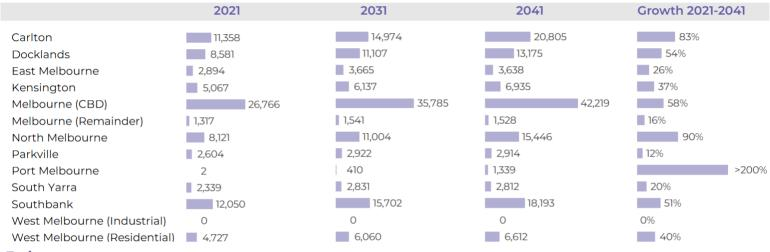


## • FORECASTS BY LOCATION

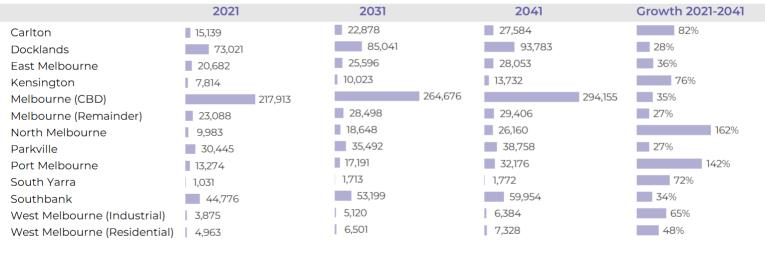
### **Population**



### Households



### Jobs



### Floor space (sqm)

