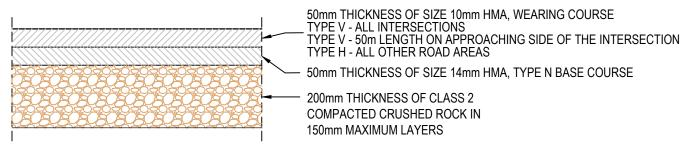
# ALL ROADS WITHIN CBD AND MAJOR ROADS OUTSIDE CBD AS NOMINATED BY COUNCIL



### **DETAIL 1**

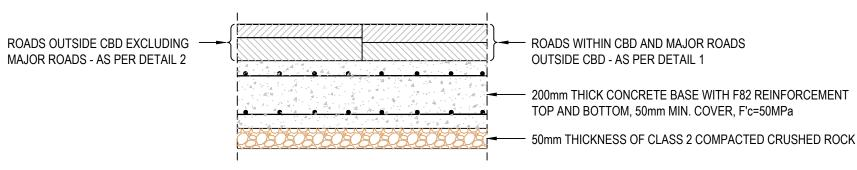
STANDARD ASPHALT ROAD PAVEMENT ON CRUSHED ROCK BASE

## ROADS OUTSIDE CBD EXCLUDING MAJOR ROADS



### **DETAIL 2**

STANDARD ASPHALT ROAD PAVEMENT ON CRUSHED ROCK BASE

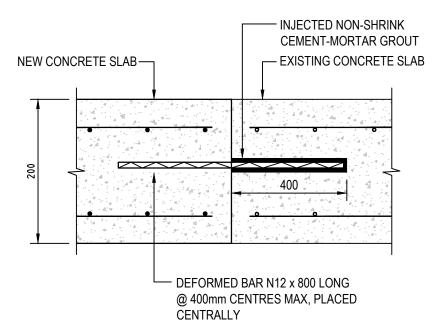


### **DETAIL 3**

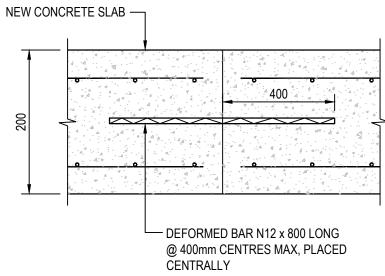
STANDARD ASPHALT ROAD PAVEMENT ON CONCRETE BASE

#### NOTE:

1. WHERE LOCAL ROADS ARE IN AN INDUSTRIAL AREA OR REGULARLY TRAFFICKED BY TRUCKS USE TYPE 'H' WEARING COURSE.



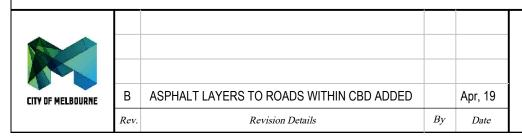
# DETAIL 4 STANDARD CONCRETE ROAD BASE CONNECTION JOINT



# DETAIL 5

STANDARD CONCRETE ROAD BASE CONSTRUCTION JOINT

#### NOT TO SCALE



# ASPHALT ROAD PAVEMENT CONSTRUCTION DETAILS

ENGINEERING SERVICES BRANCH					
Approve	Approved By			Drawing Number	1P 50405A
Principa Infrastru	Principal Engineer Infrastructure		ring Services	Revision	В
Date	Jun, 2019	Date	Jun, 2019	Docs	